# Ant Colony Optimization for Mixed-Variable Optimization Problems

Tianjun Liao, Krzysztof Socha, Marco A. Montes de Oca, Thomas Stützle Senior Member, IEEE, and Marco Dorigo, Fellow, IEEE

Abstract—In this paper, we introduce ACO<sub>MV</sub>: an ant colony optimization (ACO) algorithm that extends the ACO<sub> $\mathbb{R}$ </sub> algorithm for continuous optimization to tackle mixed-variable optimization problems. In  $ACO_{\rm MV},$  the decision variables of an optimization problem can be explicitly declared as continuous, ordinal, or categorical, which allows the algorithm to treat them adequately. ACO<sub>MV</sub> includes three solution generation mechanisms: a continuous optimization mechanism (ACO<sub> $\mathbb{R}$ </sub>), a continuous relaxation mechanism (ACO<sub>MV</sub>-o) for ordinal variables, and a categorical optimization mechanism (ACO<sub>MV</sub>-c) for categorical variables. Together, these mechanisms allow ACO<sub>MV</sub> to tackle mixedvariable optimization problems. We also define a novel procedure to generate artificial, mixed-variable benchmark functions, and we use it to automatically tune  $ACO_{MV}$ 's parameters. The tuned ACO<sub>MV</sub> is tested on various real-world continuous and mixedvariable engineering optimization problems. Comparisons with results from the literature demonstrate the effectiveness and robustness of ACO<sub>MV</sub> on mixed-variable optimization problems.

*Index Terms*—Ant colony optimization, artificial mixedvariable benchmark functions, automatic parameter tuning, engineering optimization, mixed-variable optimization problems.

## I. INTRODUCTION

ANY REAL-WORLD optimization problems can be modeled using combinations of continuous and discrete variables. Due to the practical relevance of these mixedvariable problems, a number of optimization algorithms for

Manuscript received October 17, 2012; revised February 20, 2013 and May 31, 2013; accepted July 22, 2013. Date of publication September 11, 2013; date of current version July 29, 2014. This work was supported in part by the European Research Council under the European Union's Seventh Framework Programme (FP7/2007-2013) by ERC Grant No. 246939, in part by the Meta-X project from the Scientific Research Directorate of the French Community of Belgium. Thomas Stützle and Marco Dorigo acknowledges support from the Belgian F.R.S.- FNRS, of which they are a Research Associate and a Research Director, respectively. Tianjun Liao acknowledges a fellowship from the China Scholarship Council.

T. Liao is with the Institut de Recherches Interdisciplinaires et de Développements en Intelligence Artificielle (IRIDIA), Université Libre de Bruxelles, Brussels 1050, Belgium, and also with the State Key Laboratory of Complex System Simulation, Beijing Institute of System Engineering, China (e-mail: tliao@ulb.ac.be).

K. Socha is with the CERT-EU Pre-Configuration Team, European Commission, Brussels 1040, Belgium.

M. A. Montes de Oca is with the Department of Mathematical Sciences, University of Delaware, Newark, DE 19716 USA. (e-mail: mmontes@math.udel.edu).

T. Stützle, and M. Dorigo are with the Institut de Recherches Interdisciplinaires et de Développements en Intelligence Artificielle (IRIDIA), Université Libre de Bruxelles, Brussels 1050, Belgium (e-mail: stuetzle@ulb.ac.be; mdorigo@ulb.ac.be).

Digital Object Identifier 10.1109/TEVC.2013.2281531

tackling them have been proposed. These algorithms are mainly based on genetic algorithms [1], differential evolution [2], particle swarm optimization [3], and pattern search [4]. The discrete variables in these problems can be ordinal or categorical. Ordinal variables exhibit a natural ordering relation (e.g., integers) and are usually handled using a continuous relaxation approach [5]–[12]. Categorical variables take their values from a finite set of categories [13], which often identify non-numeric elements of an unordered set (e.g., colors, shapes or types of material).

Categorical variables do not have a natural ordering relation and therefore require the use of a categorical optimization approach [13]–[19] that assumes no ordering relation. To the best of our knowledge, the approaches to mixed-variable problems available in the literature are targeted to either handle mixtures of continuous and ordinal variables or mixtures of continuous and categorical variables. In other words, they do not consider the possibility that the formulation of a problem may involve, at the same time, the three types of variables. Hence, there is a need for algorithms that allow the explicit declaration of each variable as either continuous, ordinal, or categorical.

In this paper, we extend an ant colony optimization algorithm for continuous optimization  $(ACO_{\mathbb{R}})$  [20] to tackle mixed-variable optimization problems. Ant colony optimization (ACO) was originally introduced to solve discrete optimization problems [21]–[23], and its adaptation to solve continuous or integer optimization problems has reveived increasing attention [20], [24]–[29]. Our ACO algorithm, called ACO<sub>MV</sub>, allows the user to explicitly declare each variable of a mixed-variable optimization problem as continuous, ordinal, or categorical. Continuous variables are handled with a continuous optimization approach (ACO<sub>R</sub>), ordinal variables are handled with a continuous relaxation approach (ACO<sub>MV</sub>o), and categorical variables are handled with a categorical optimization approach (ACO<sub>MV</sub>-c).

We also introduce a new set of artificial, mixed-variable benchmark functions and describe the method to construct them. These benchmark functions provide a flexible environment for investigating the performance of mixed-variable optimization algorithms and the effect of different parameter settings on their performance. They are also useful as a training set for deriving high-performance parameter settings through the usage of automatic configuration methods. Here, we use Iterated F-Race [30], [31] to automatically tune the parameters

1089-778X © 2013 IEEE. Personal use is permitted, but republication/redistribution requires IEEE permission. See http://www.ieee.org/publications\_standards/publications/rights/index.html for more information.

of  $ACO_{MV}$  on a set of artificial, mixed-variable benchmark functions.

As a final step, we compare the performance of  $ACO_{MV}$  with results from the literature on eight mixed-variable engineering optimization problems. Our results show that  $ACO_{MV}$  reaches a very high performance; it improves over the best known solutions for two of the eight engineering problems, and in the remaining six, it finds the best-known solutions using fewer objective function evaluations than most algorithms from the literature.

The paper is organized as follows. Section II introduces mixed-variable optimization problems and Section III describes  $ACO_{MV}$ . Section IV presents the proposed artificial mixed-variable benchmark functions and the tuning of the parameters of  $ACO_{MV}$  on these benchmark functions. In Section V, we compare the results obtained with  $ACO_{MV}$  on real-world problems to those obtained by other algorithms. In Section VI we conclude and give directions for future work. The Appendix contains further experimental results and a mathematical formulation of the engineering benchmark problems we tackle.

## **II. MIXED-VARIABLE OPTIMIZATION PROBLEMS**

A model for a mixed-variable optimization problem (MVOP) may be formally defined as follows:

Definition 1: A model  $R = (\mathbf{S}, \Omega, f)$  of a MVOP consists of the following.

- search space S defined over a finite set of both discrete and continuous decision variables and a set Ω of constraints among the variables;
- 2) An objective function f: S → R<sub>0</sub><sup>+</sup> to be minimized. The search space S is defined by a set of n = d + r variables x<sub>i</sub>, i = 1, ..., n, of which d are discrete and r are continuous. The discrete variables include o ordinal variables and c categorical ones, d = o + c. A solution S ∈ S is a complete value assignment, that is, each decision variable is assigned a value. A feasible solution is a solution that satisfies all constraints in the set Ω. A global optimum S<sup>\*</sup> ∈ S is a feasible solution that satisfies f(S<sup>\*</sup>) ≤ f(S) ∀S ∈ S. The set of all globally optimal solutions is denoted by S<sup>\*</sup>, S<sup>\*</sup> ⊆ S. Solving an MVOP requires finding at least one S<sup>\*</sup> ∈ S<sup>\*</sup>.

The methods proposed in the literature to tackle MVOPs may be divided into three groups.

- The first group is based on a two-partition approach, in which the variables are partitioned into continuous variables and discrete variables. Variables of one partition are optimized separately for fixed values of the variables of the other partition [32], [33]. This approach often leads to a large number of objective function evaluations [34]. Additionally, since the dependency between variables belonging to different partitions is not explicitly handled, algorithms using this approach are prone to finding sub-optimal solutions.
- The second group takes a continuous relaxation approach. In this group, all variables are handled as continuous variables. Ordinal variables are relaxed to

continuous variables, and are repaired when evaluating the objective function. The repair mechanism is used to return a discrete value in each iteration. The simplest repair mechanisms are truncation and rounding [5], [8]. It is also possible to treat categorical variables using continuous relaxations [35]. However, in this case the performance of continuous relaxation may decline when the number of categories increases, as we also show in Appendix A to this paper. In general, the performance of algorithms based on the continuous relaxation approach depends on the continuous solvers and on the repair mechanism.

3) The third group uses a categorical optimization approach to directly handle discrete variables without a continuous relaxation. Thus, any possible ordering relations that may exist between discrete variables are ignored and, thus, all discrete variables, ordinal and categorical, are treated as categorical ones.<sup>1</sup> In this group, continuous variables are handled by a continuous optimization method. Genetic adaptive search [14], pattern search [15], and mixed Bayesian optimization [17] are among the approaches that have been proposed.

Researchers often take one specific group of approaches to develop mixed-variable optimization algorithms and to test them on MVOPs with either categorical or ordinal variables. In our study, we combine a continuous relaxation and a categorical optimization approach.

## III. ACO<sub>MV</sub> FOR MIXED-VARIABLE OPTIMIZATION PROBLEMS

We start by describing the structure of  $ACO_{MV}$ . Then, we describe the probabilistic solution construction for continuous variables, ordinal variables and categorical variables, respectively.

## A. ACO<sub>MV</sub> Structure

ACO algorithms for combinatorial optimization problems make use of a so-called pheromone model in order to probabilistically construct solutions. A pheromone model consists of a set of numerical values, called pheromones, that are a function of the search experience of the algorithm. The pheromone model is used to bias the solution construction toward regions of the search space containing high quality solutions. As such, ACO algorithms follow a model-based search paradigm [36] like, for example, estimation of distribution algorithms [37] do as well: the similarities and differences between ACO algorithms and estimation of distribution algorithms have been discussed by Zlochin et al. [36]. In ACO for combinatorial optimization problems, the pheromone values are associated with a finite set of discrete components. This is not possible if continuous variables are involved. Therefore, ACO<sub>MV</sub> uses a solution archive (SA) as a form of pheromone model for the derivation of a probability distribution over the search

<sup>&</sup>lt;sup>1</sup>Note that the special case of MVOPs, where the variables can be either continuous or categorical, is also called mixed-variable programming problem [15], [18].

space, following in this way the principle of population-based ACO [38]. The solution archive contains k complete solutions of the problem. While a pheromone model in combinatorial optimization can be seen as an implicit memory of the search history, a solution archive is an explicit memory.

Given an *n*-dimensional MVOP and *k* solutions,  $ACO_{MV}$  stores the value of the *n* variables and the objective function value of each solution in the solution archive. Fig. 1 shows the structure of the solution archive. It is divided into three groups of columns: one for continuous variables, one for ordinal variables, and one for categorical variables.

The basic flow of the ACO<sub>MV</sub> algorithm is as follows. The solution archive is initialized with k randomly generated solutions. Then, these k solutions are sorted according to their quality (from best to worst). A weight  $\omega_j$  is associated with solution  $S_j$ . This weight is calculated using a Gaussian function defined by

$$\omega_j = \frac{1}{qk\sqrt{2\pi}} e^{\frac{-(rank(j)-1)^2}{2q^2k^2}}$$
(1)

where rank(j) is a function that returns the rank of solution  $S_i$ , and q is a parameter of the algorithm. By computing rank(j) - 1, which corresponds to setting the mean of the Gaussian function to 1, the best solution receives the highest weight, while the weight of the other solutions decreases exponentially with their rank. At each iteration of the algorithm, *m* new solutions are probabilistically constructed by m ants, where an ant is a probabilistic solution construction procedure. The weight of a solution determines the level of attractiveness of that solution during the solution construction process. A higher weight means a higher probability of sampling around that solution. Once the *m* solutions have been generated, they are added into the solution archive. The k + msolutions in the archive are then sorted and the m worst ones are removed. The remaining k solutions constitute the new solution archive. In this way, the search process is biased toward the best solutions found during the search. During the probabilistic solution construction process, an ant applies the construction mechanisms of  $ACO_{\mathbb{R}}$ ,  $ACO_{MV}$ -o and  $ACO_{MV}$ c.  $ACO_{\mathbb{R}}$  handles continuous variables, while  $ACO_{MV}$ -o and ACO<sub>MV</sub>-c handle ordinal variables and categorical variables, respectively. Their detailed description is given in the following subsection. An outline of the ACO<sub>MV</sub> algorithm is given in Algorithm 1. The functions best and sort in Algorithm 1 implement the sorting of the archive and the selection of the k best solutions.

## B. Probabilistic Solution Construction for Continuous Variables

Continuous variables are handled by  $ACO_{\mathbb{R}}$  [20]. In  $ACO_{\mathbb{R}}$ , the construction of new solutions by the ants is accomplished in an incremental manner, variable by variable. First, an ant chooses probabilistically one of the solutions in the archive. The probability of choosing solution *j* is given by

$$p_j = \frac{\omega_j}{\sum_{l=1}^k \omega_l} \tag{2}$$

where  $\omega_i$  is calculated according to (1).

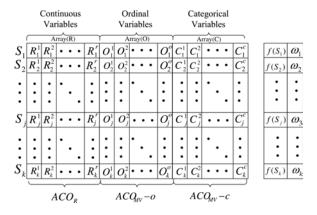


Fig. 1. Structure of the solution archive used by ACO<sub>MV</sub>. The solutions in the archive are sorted according to their quality (i.e., the value of the objective function  $f(S_j)$ ); hence, the position of a solution in the archive always corresponds to its rank.

Algorithm 1 Outline of ACO <sub>MV</sub>
Initialize decision variables
Initialize and evaluate $k$ solutions
{Sort solutions and store them in the archive <i>SA</i> }
$SA \leftarrow \text{Sort}(S_1 \cdots S_k)$
while termination criterion is not satisfied do
{ConstructAntSolution}
<b>for</b> 1 to <i>m</i> <b>do</b>
Probabilistic Solution Construction for $ACO_{\mathbb{R}}$
Probabilistic Solution Construction for ACO <sub>MV</sub> -o
Probabilistic Solution Construction for ACO <sub>MV</sub> -c
Store and evaluate newly generated solutions
end for
{Sort solutions and select the best $k$ solutions}
$SA \leftarrow \text{Best}(\text{Sort}(S_1 \cdots S_{k+m}), k)$
end while

An ant then constructs a new continuous variable solution around the chosen solution *j*. It assigns values to variables in a fixed variable order, that is, at the *i*th construction step  $1 \le i \le r$ , an ant assigns a value to continuous variable *i*. To assign a value to variable *i*, the ant samples the neighborhood around the value  $R_j^i$  of the chosen *j*th solution. The sampling is done using a normal probability density function with mean  $\mu$  and standard deviation  $\sigma$ 

$$g(x, \mu, \sigma) = \frac{1}{\sigma\sqrt{2\pi}}e^{-\frac{(x-\mu)^2}{2\sigma^2}}.$$
 (3)

When considering continuous variable *i* of solution *j*, we set  $\mu = R_i^i$ . Furthermore, we set

$$\sigma = \xi \sum_{l=1}^{k} \frac{|R_l^i - R_j^i|}{k - 1}$$
(4)

which is the average distance between the values of the *i*-th continuous variable of the solution j and the values of the *i*-th continuous variables of the other solutions in the archive, multiplied by a parameter  $\xi$ . This parameter has an effect similar to that of the pheromone persistence in ACO. The higher the value of  $\xi$ , the lower the convergence speed of the

algorithm. This process is repeated for each dimension by each of the m ants.

Thanks to the pheromone representation used in  $ACO_{\mathbb{R}}$  (that is, the solution archive), it is possible to take into account the correlation between the decision variables. A non-deterministic adaptive method for doing so is presented in [20]. It is effective on the rotated benchmark functions proposed in Table I, and it is also used to handle the variable dependencies of MVOP engineering problems in Section V.

## C. Probabilistic Solution Construction for Ordinal Variables

If the considered optimization problem includes ordinal variables, the continuous relaxation approach,  $ACO_{MV}$ -o, is used.  $ACO_{MV}$ -o does not operate on the actual values of the ordinal variables but on their indices in an array. The values of the indices for the new solutions are generated as real numbers, as it is the case for the continuous variables. However, before the objective function is evaluated, the continuous values are rounded to the nearest valid index, and the value at that index is then used for the objective function evaluation. The reason for this choice is that ordinal variables do not necessarily have numerical values; for example, an ordered variable may take as possible values {small, medium, large}.  $ACO_{MV}$ -o otherwise works exactly as  $ACO_{\mathbb{R}}$ .

## D. Probabilistic Solution Construction for Categorical Variables

While ordinal variables are relaxed and treated by the original  $ACO_{\mathbb{R}}$ , categorical variables are treated differently by  $ACO_{MV}$ -c as this type of variables has no predefined ordering.

At each step of  $ACO_{MV}$ -c, an ant assigns a value to one variable at a time.

For each categorical variable  $i, 1 \le i \le c$ , an ant chooses probabilistically one of the  $t_i$  available values  $v_l^i \in \{v_1^i, \ldots, v_{t_i}^i\}$ . The probability of choosing the *l*th value is given by

$$p_l^i = \frac{w_l}{\sum_{j=1}^{t_i} w_j} \tag{5}$$

where  $w_l$  is the weight associated to the *l*th available value. The weight  $w_l$  is calculated as

$$w_{l} = \begin{cases} \frac{\omega_{j_{l}}}{u_{l}^{i}} + \frac{q}{\eta}, & if(\eta > 0, u_{l}^{i} > 0) \\ \frac{\omega_{j_{l}}}{u_{l}^{i}}, & if(\eta = 0, u_{l}^{i} > 0) \\ \frac{q}{\eta}, & if(\eta > 0, u_{l}^{i} = 0) \end{cases}$$
(6)

where  $\omega_{j_l}$  is calculated according to (1), with  $j_l$  being the index of the highest quality solution that uses value  $v_l^i$  for the categorical variable *i*.  $u_l^i$  is the number of solutions that use value  $v_l^i$  for the categorical variable *i* in the archive (hence, the more common the value  $v_l^i$  is, the lower is its final weight); thus,  $u_l^i$  is a variable whose value is adapted at run-time and that controls the weight of choosing the *l*th available value.  $u_l^i = 0$  corresponds to the case in which the *l*th available value is not used by the solutions in the archive; in this case, the

weight of the *l*th value is equal to  $\frac{q}{\eta}$ .  $\eta$  is the number of values from the  $t_i$  available ones that are not used by the solutions in the archive;  $\eta = 0$  (that is, all values are used) corresponds to the case in which  $\frac{q}{\eta}$  is discarded. Again,  $\eta$  is a variable that is adapted at run-time and, if  $\eta = 0$ , it is natural to discard the second component in (6). Note that  $u_l^i$  and  $\eta$  are nonnegative numbers, and their values are never equal to zero at the same time. q is the same parameter of the algorithm that was used in (1).

The weight  $w_l$  is therefore a sum of two components. The first component biases the choice toward values that are chosen in the best solutions but do not occur very frequently among all solutions in the archive. The second component plays the role of exploring values of the categorical decision variable *i* that are currently not used by any solution in the archive; in fact, the weight of such values according to the first component would be zero, and thus, this mechanism helps to avoid premature convergence (in other words, to increase diversification).

In Appendix D, we experimentally explore different options for the shape of (6); the details of the experimental setup used in Appendix D is explained in Section IV, which should therefore be consulted before reading the appendix.

## E. Restart Strategy

ACO<sub>MV</sub> uses a simple restart strategy for fighting stagnation. This strategy consists in restarting the algorithm without forgetting the best-so-far solution in the archive. A restart is triggered if the number of consecutive iterations with a relative solution improvement lower than a certain threshold  $\varepsilon$  is larger than MaxStagIter. Since this is a component that can be used with any algorithm and not only with ACO<sub>MV</sub>, we compare the performance of ACO<sub>MV</sub> with and without this restart mechanism to that of other algorithm.

## IV. ARTIFICIAL MIXED-VARIABLE BENCHMARK FUNCTIONS AND PARAMETER TUNING OF ACO<sub>MV</sub>

#### A. Artificial Mixed-Variable Benchmark Functions

The real world mixed-variable benchmark problems found in the literature often originate from the mechanical engineering field. Unfortunately, these problems cannot be easily parametrized and flexibly manipulated for investigating the performance of mixed-variable optimization algorithms in a systematic way. In this section, we propose a set of new, artificial mixed-variable benchmark functions that allow the definition of a controlled environment for the investigation of algorithm performance and automatic tuning of algorithm parameters [31], [39]. Our proposed artificial mixed-variable benchmark functions are defined in Table I. These functions originate from some typical continuous functions of the CEC'05 benchmark set [40]. The decision variables consist of continuous and discrete variables; n is the total number of variables, and **M** is a random, normalized,  $n \times n$  rotation matrix. The problems' global optima  $\vec{S^*}$  are shifted in order not to give an advantage to population-based methods that ARTIFICIAL MIXED-VARIABLE BENCHMARK FUNCTIONS. IN THE UPPER PART THE OBJECTIVE FUNCTIONS ARE DEFINED; THE VARIABLES ARE DEFINED IN THE LOWER PART OF THE TABLE

Objective fur		
$f_{Ellipsoid_M}$	$V_{V}(\vec{x}) = \sum_{i=1}^{n} (\beta^{\frac{i-1}{n-1}} z_{i})^{2},$	
$f_{Ackley_{MV}}($	$(\vec{x}) = -20e^{-0.2\sqrt{\frac{1}{n}\sum_{i=1}^{n}(z_i^2)}} - e^{\frac{1}{n}\sum_{i=1}^{n}(\cos(2\pi z_i))} + 20 + e,$	
$f_{Rosenbrock}$	$     _{V}(\vec{x}) = 10n + \sum_{i=1}^{n} (z_i^2 - 10\cos(2\pi z_i^2)), $ $     _{MV}(\vec{x}) = \sum_{i=1}^{n-1} [100(z_{i+1} - z_i^2)^2 + (z_i - 1)^2], $	
fenhana	$(\vec{x}) = \sum_{i=1}^{n} z_i^2$	
$f_{Griewank_M}$	$\sum_{i=1}^{n} \sum_{i=1}^{n} z_{i}^{2},$ $\int_{i}^{n} \frac{1}{4000} \sum_{i=1}^{n} z_{i}^{2} - \prod_{i=1}^{n} \cos(\frac{z_{i}}{\sqrt{i}}) + 1,$	
D C LL C		
	mixed variables $\begin{aligned} \vec{z} &= \mathbf{M}(\vec{x} - \vec{S^*}) : \vec{S^*} = (R_*^1 R_*^2 \dots R_*^r O_*^1 O_*^2 \dots O_*^o)^t, \\ if(f_{Rosenbrock_{MV}}), \vec{z} &= \vec{z} + 1, \\ \vec{S^*} \text{ is a shift vector, } n = o + r, \\ \vec{x} &= (R^1 R^2 \dots R^r O^1 O^2 \dots O^o)^t, \\ R^i &\in (MinRange^i, MaxRange^i), \\ O^i &\in \mathbf{T}, \mathbf{T} = \{\theta_1, \theta_2, \dots, \theta_r\} : \forall l \ \theta_t, \in (MinRange^i, MaxRange^i) \end{aligned}$	
	$if(f_{Rosenbrock_{MV}}), \vec{z} = \vec{z} + 1,$	
1st setting:	$\vec{S^*}$ is a shift vector, $n = o + r$ ,	
1st setting.	$\vec{x} = (R^1 R^2 \dots R^r O^1 O^2 \dots O^o)^t,$	
	$R^i \in (MinRange^i, MaxRange^i),$	$i=1,\ldots,r$
	$O^{i} \in \mathbf{T}, \mathbf{T} = \{\theta_{1}, \theta_{2},, \theta_{t_{i}}\} : \forall l \ \theta_{t_{i}} \in (MinRange^{i}, MaxRange^{i})$	$i=1,\ldots,o$
	$\begin{cases} \vec{z} = \mathbf{M}(\vec{x} - \vec{S^*}) : \vec{S^*} = (R_*^* R_*^2 \dots R_*^* C_*^1 C_*^2 \dots C_*^c,)^t, \\ if(f_{Rosenbrock_{MV}}), \vec{z} = \vec{z} + 1, \\ \vec{S^*} \text{ is a shift vector, } n = c + r, \\ \vec{x} = (R^1 R^2 \dots R^r C^1 C^2 \dots C^c)^t, \\ R^i \in (MinRange^i, MaxRange^i), \end{cases}$	
	$if(f_{Rosenbrock_{MV}}), \vec{z} = \vec{z} + 1,$	
2nd setting: <	$\vec{S^*}$ is a shift vector, $n = c + r$ ,	
2nd setting.	$\vec{x} = (R^1 R^2 \dots R^r C^1 C^2 \dots C^c)^t,$	
	$R^i \in (MinRange^i, MaxRange^i),$	$i=1,\ldots,r$
	$C^{i} \in \mathbf{T}, \mathbf{T} = \{\theta_{1}, \theta_{2},, \theta_{t_{i}}\} : \forall l \ \theta_{t_{l}} \in (MinRange^{i}, MaxRange^{i})$	$i=1,\ldots,c$
	$\begin{aligned} R^{i} &\in (MinRange^{i}, MaxRange^{i}), \\ C^{i} &\in \mathbf{T}, \mathbf{T} = \{\theta_{1}, \theta_{2},, \theta_{t_{i}}\} : \forall l \ \theta_{t_{l}} \in (MinRange^{i}, MaxRange^{i}) \\ \hline \vec{z} &= \mathbf{M}(\vec{x} - \vec{S^{*}}) : \vec{S^{*}} = (R_{*}^{1}R_{*}^{2} \dots R_{*}^{r} O_{*}^{1} O_{*}^{2} \dots O_{*}^{o} C_{*}^{1} C_{*}^{2} \dots C_{*}^{c}) \\ if(f_{Rosenbrock_{MV}}), \vec{z} &= \vec{z} + 1, \\ \vec{S^{*}} \text{ is a shift vector, } n &= o + c + r, \\ \vec{z} &= (P_{1}^{1} P_{*}^{2} \dots P_{1}^{r} O_{*}^{1} O_{*}^{2} \dots O_{*}^{o} C_{*}^{1}) \\ \vec{z} &= (P_{1}^{1} P_{*}^{2} \dots P_{1}^{r} O_{*}^{1} O_{*}^{2} \dots O_{*}^{o} C_{*}^{1}) \\ \vec{z} &= (P_{1}^{1} P_{*}^{2} \dots P_{1}^{r} O_{*}^{1} O_{*}^{2} \dots O_{*}^{o} C_{*}^{1}) \\ \vec{z} &= (P_{1}^{1} P_{*}^{2} \dots P_{1}^{r} O_{*}^{1} O_{*}^{2} \dots O_{*}^{o} C_{*}^{1}) \\ \vec{z} &= (P_{1}^{1} P_{*}^{2} \dots P_{1}^{r} O_{*}^{1} O_{*}^{2} \dots O_{*}^{o} C_{*}^{1}) \\ \vec{z} &= (P_{1}^{1} P_{*}^{2} \dots P_{1}^{r} O_{*}^{1} O_{*}^{2} \dots O_{*}^{o} C_{*}^{1}) \\ \vec{z} &= (P_{1}^{1} P_{*}^{2} \dots P_{1}^{r} O_{*}^{1} O_{*}^{2} \dots O_{*}^{o} O_{*}^{1} O_{*}^{1} O_{*}^{1} \dots O_{*}^{o} O_{*}^{1} O_{*}^$	) <sup>t</sup> ,
	$if(f_{Rosenbrock_{MV}}), \vec{z} = \vec{z} + 1,$	
	$\vec{S^*}$ is a shift vector, $n = o + c + r$ ,	
3rd setting: <	$\vec{x} = (R^1 R^2 \dots R^r O^1 O^2 \dots O^o C^1 C^2 \dots C^c)^t,$	
	$R^i \in (MinRange^i, MaxRange^i),$	$i=1,\ldots,r$
	$\begin{split} R^{i} &\in (\textit{MinRange}^{i},\textit{MaxRange}^{i}), \\ O^{i} &\in \mathbf{T}, \mathbf{T} = \{\theta_{1},\theta_{2},,\theta_{t_{i}}\} : \forall l \ \theta_{t_{l}} \in (\textit{MinRange}^{i},\textit{MaxRange}^{i}) \\ C^{i} &\in \mathbf{T}, \mathbf{T} = \{\theta_{1},\theta_{2},,\theta_{t_{i}}\} : \forall l \ \theta_{t_{l}} \in (\textit{MinRange}^{i},\textit{MaxRange}^{i}) \end{split}$	$i=1,\ldots,o$
	$C^{i} \in \mathbf{T}, \mathbf{T} = \{\theta_{1}, \theta_{2},, \theta_{t_{i}}\} : \forall l \ \theta_{t_{l}} \in (MinRange^{i}, MaxRange^{i})$	$i=1,\ldots,c$

may have a bias toward the origin of the search space [41]. The proposed benchmarks allow three settings for discrete variables. The first setting consists of only ordinal variables; the second setting consists of only categorical variables; the third setting consists of both ordinal and categorical variables. *MinRange* and *MaxRange* denote the lower and upper bound of variable domains, respectively.

We use the 2-D, not shifted, randomly rotated Ellipsoid mixed-variable function as an example of how to construct artificial mixed-variable benchmark functions. We start with a 2-D, continuous, not shifted, randomly rotated Ellipsoid function

$$f_{EL}(\vec{x}) = \sum_{i=1}^{2} (\beta^{\frac{i-1}{2-1}} z_i)^2, \qquad \begin{cases} x_1, x_2 \in [-3, 7] \\ \vec{z} = \mathbf{M} \vec{x} \\ \beta = 5. \end{cases}$$
(7)

In order to transform this continuous function into a mixedvariable one, we discretize the continuous domain of variable  $x_1 \in [-3, 7]$  into a set of discrete values,  $\mathbf{T} = \{\theta_1, \theta_2, ..., \theta_t\}$ :  $\theta_i \in [-3, 7]$ . This results in the following mixed-variable test function:

$$f_{EL_{MV}}(x_1, x_2) = z_1^2 + \beta \cdot z_2^2, \qquad \begin{cases} x_1 \in \mathbf{T} \\ x_2 \in [-3, 7] \\ \vec{z} = \mathbf{M}\vec{x} \\ \beta = 5. \end{cases}$$
(8)

The set **T** is created by choosing *t* uniformly spaced values from the original domain [-3, 7] so that  $\exists_{i=1,...,t} \theta_i = 0$ . In this way, it is always possible to find the optimum value  $f_{EL_{MV}}(0, 0)^t = 0$ , regardless of the chosen *t* discrete values.

Problems that involve ordinal variables are easy to simulate with the aforementioned procedure because the discrete points in the discretization for variable  $x_1$  are naturally ordered. The left plot in Fig. 2 shows how the algorithm sees such a naturally ordered rotated ellipsoid function, with variable  $x_1$ being the discrete variable. The test function is presented as a set of points representing different solutions. To simulate problems involving categorical variables only, the discrete points are ordered randomly. In this setting, a different ordering is generated for each run of the algorithm. This setting allows us

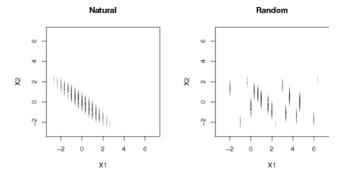


Fig. 2. Randomly rotated ellipsoid function ( $\beta = 5$ ) with discrete variable  $x_1 \in \mathbf{T}$ . The left plot presents the case in which the natural ordering of the intervals is used, while the right one presents the case in which a random ordering is used. The darker the point, the higher the quality of the solution.

to investigate how the algorithm performs when the ordering of the discrete points is not well defined or unknown. The right plot of Fig. 2 shows how the algorithm sees such a modified problem for a given single random ordering.

The artificial mixed-variable benchmark functions have characteristics such as non-separability, ill-conditioning, and multimodality. Non-separable functions often exhibit complex dependencies between decision variables. Ill-conditioned functions often lead to premature convergence. Multimodal functions have multiple local optima and require an efficient global search. Therefore, these characteristics are expected to be a challenge for different mixed-variable optimization algorithms. The flexibility in defining functions with different numbers of discrete points and the possible mixing of ordered and categorical variables enables systematic experimental studies addressing the impact of function features on algorithm performance. In fact, using these benchmark functions we verified that ACO<sub>MV</sub>-o is more effective than ACO<sub>MV</sub>-c on problems that have ordinal variables while the opposite is true on problems with categorical variables. A detailed experimental analysis that corroborates this statement is given in Appendix D. This result also validates our design choice for combining these two approaches in ACO<sub>MV</sub>.

## B. Parameter Tuning of ACO<sub>MV</sub>

Besides serving for experimenal studies, the new benchmark functions can be used to generate a training set of problems for the automatic parameter tuning of mixed-variable optimization algorithms. The tuning of an algorithm on a training set that is different from the test set is important to allow for an unbiased assessment of the algorithm's performance on (by the algorithm unseen) test problems [42]. We therefore generate a training set of benchmark functions across all six mixedvariable benchmark functions, across various dimensions [43] (taken from the set  $n \in \{2, 4, 6, 8, 10, 12, 14\}$ ), and across various ratios of ordinal and categorical variables.

As tuning method we use Iterated F-Race [30], [31].

In Iterated F-Race, the training benchmark functions are sampled in a random order. The performance measure for tuning is the objective function value of each instance after 10 000 function evaluations. The maximum tuning budget for

 TABLE II

 Parameter Settings for ACO<sub>MV</sub> Tuned by Iterated F-Race

Parameter	Symbol	Value
Number of ants	m	5
Influence of best quality solutions	q	0.05099
Width of the search	ξ	0.6795
Archive size	k	90
Stagnating iterations before restart	MaxStagIter	650
Relative improvement threshold	ε	$10^{-5}$

Iterated F-Race is set to  $5\,000$  runs of ACO<sub>MV</sub>. We use the default settings of Iterated F-Race [31].

The obtained parameter settings after tuning are given in Table II. We first use these parameter settings 1) to analyze the effectiveness of  $ACO_{MV}$ 's restart mechanism, and 2) to obtain numerical results of  $ACO_{MV}$  on artificial mixed-variable benchmark problems, which can serve as a benchmark for future developments of algorithms for mixed-variable optimization problems. The corresponding results are given in Appendices B and C, respectively. Finally, as mentioned before, we also analyzed the influence alternative choices for (6) would have on the performance of  $ACO_{MV}$ . In particular, we study three alternative choices and we report the results in Appendix D. These experimental results confirm the advantage of our original choice of (6).

Next, we use these parameter settings for a final validation of  $ACO_{MV}$ 's performance, namely for solving real world engineering optimization problems; these results are reported in the next section.

## V. APPLICATION TO ENGINEERING OPTIMIZATION PROBLEMS

Here, we conduct experiments on mixed-variable engineering benchmark problems and compare the results of ACO<sub>MV</sub> with those found in the literature. Since the algorithms presented in the literature do not use restarts, we additionally present computational results of a variant  $ACO_{MV}^{noR}$ , where we switched off the restart in ACO<sub>MV</sub>. This was done to examine whether possible advantages of ACO<sub>MV</sub> over other algorithms may be due to this particular algorithm feature. For reducing the variability of the results, we used the method of common random numbers as a variance reduction technique; therefore, if a problem is actually solved without restart, the reported results for  $ACO_{MV}^{noR}$  and  $ACO_{MV}$  are identical. In fact, our experimental results show that only on three of the eight problems tested the algorithm restarts actually contribute to improved performance; we will highlight these cases in the text.

Note that our experiments comprise a larger set of benchmark problems than in the papers found in the literature, since these latter are often limited to a specific type of discrete variables (either ordinal or categorical). First, we classify the available engineering optimization problems in the literature into four groups according to the types of the decision variables used (see Table III).

Group I includes the welded beam design problem case A [44], Group II the pressure vessel design problem [45] and

TABLE III

CLASSIFICATION OF ENGINEERING OPTIMIZATION PROBLEMS

Groups	The type of decision variables
Group I	Continuous variables <sup>†</sup>
Group II	Continuous and ordinal variables
Group III	Continuous and categorical variables
Group IV	Continuous, ordinal and categorical variables

<sup>†</sup> Problems with only continuous variables are considered as a particular class of mixed variables with an empty set of discrete variables, since ACO<sub>MV</sub> is also capable to solve pure continuous optimization problems.

the coil spring design problem [45], Group III the thermal insulation systems design problem [16], and Group IV the welded beam design problem case B [46]. The mathematical formulations of the problems are given in Appendix E. In this section, we compare the results obtained by  $ACO_{MV}$  to those reported in the literature for these problems. We also show the run-time behavior of  $ACO_{MV}$  by using run-length distributions (RLDs) [47]. An (empirical) RLD provides a graphical view of the development of the empirical frequency of finding a solution of a certain quality as a function of the number of objective function evaluations.

It is important to note that NM-PSO [48] and PSOLVER [49] report infeasible solutions that violate the problems' constraints; Črepinšek et al. [50] pointed out that the authors of TLBO [51] used an incorrect formula for computing the number of objective function evaluations. Therefore, we did not include these three algorithms in our comparison. For our experiments, the tuned parameter configuration from Table II was used. For simplifying the algorithm and giving prominence to the role of the ACO<sub>MV</sub> heuristic itself, the most fundamental constraint handling technique was used, which consists in rejecting all infeasible solutions in the optimization process (also called death penalty). One hundred independent runs were performed for each engineering problem. In the comparisons,  $f_{Best}$ ,  $f_{Mean}$  and  $f_{Worst}$  are the abbreviations used to indicate the best, average and worst objective function values obtained, respectively.  $SR_B$  denotes the success rate of reaching the best known solution value. Sd gives the standard deviation of the mean objective function value; a value of Sd lower than 1.00E-10 is reported as 0. FEs gives the maximum number of objective function evaluations in each algorithm run. Note that the value of FEs may vary from algorithm to algorithm. To define the value of FEs for  $ACO_{MV}$ , we first checked which is the smallest value of FEs across all competing algorithms; let this value be denoted by FEs<sub>min</sub>. Then the value of FEs for  $ACO_{MV}$  is set to  $FEs_{min}$ .

Often, however, ACO<sub>MV</sub> reached the best known solution values for the particular problem under concern in all runs (that is, with a 100% success rate) much faster than its competitors. In such cases, for ACO<sub>MV</sub> we give, instead of the value  $FEs_{min}$ , in parenthesis the maximum number of objective function evaluations we observed across the 100 independent runs.

The best solutions obtained by ACO<sub>MV</sub> for each engineering problem are available in the supplementary information page http://iridia.ulb.ac.be/supp/IridiaSupp2011-022; there, we also

#### TABLE IV

BASIC SUMMARY STATISTICS FOR THE WELDED BEAM DESIGN PROBLEM CASE A. THE BEST-KNOWN SOLUTION VALUE IS 1.724852.  $f_{Best}$ ,  $f_{Mean}$ AND  $f_{Worst}$  DENOTE THE BEST, MEAN AND WORST OBJECTIVE FUNCTION VALUES, RESPECTIVELY. SD DENOTES THE STANDARD DEVIATION OF THE MEAN OBJECTIVE FUNCTION VALUE. FES DENOTES THE MAXIMUM NUMBER OF OBJECTIVE FUNCTION EVALUATIONS IN EACH ALGORITHM RUN. FOR ACO<sub>MV</sub> WE REPORT IN PARENTHESIS THE LARGEST NUMBER OF OBJECTIVE FUNCTION EVALUATIONS IT REQUIRED IN ANY OF THE 100 INDEPENDENT RUNS (ACO<sub>MV</sub> REACHED IN EACH RUN OF AT MOST 20 000 EVALUATIONS THE BEST KNOWN SOLUTION VALUE). "-"

MEANS THAT THE INFORMATION IS NOT AVAILABLE

Methods	$f_{Best}$	$f_{Mean}$	$f_{Worst}$	Sd	FEs
GA1 [44]	1.748309	1.771973	1.785835	1.12E-02	-
GA2 [55]	1.728226	1.792654	1.993408	7.47E-02	80 000
EP [56]	1.724852	1.971809	3.179709	4.43E-01	-
$(\mu + \lambda)$ ES [52]	1.724852	1.777692	-	8.80E-02	30 000
CPSO [53]	1.728024	1.748831	1.782143	1.29E-02	200 000
HPSO [57]	1.724852	1.749040	1.814295	4.01E-02	81 000
CLPSO [11]	1.724852	1.728180	-	5.32E-03	60 000
DELC [54]	1.724852	1.724852	1.724852	0	20 000
ABC [58]	1.724852	1.741913	-	3.10E-02	30 000
$ACO_{MV}^{noR}$	1.724852	1.724852	1.724852	0	(2303)
ACOMV	1.724852	1.724852	1.724852	0	(2303)

report details on the run time of  $ACO_{MV}$  on the engineering problems, which generally lies in the range of few seconds and, thus, shows that  $ACO_{MV}$  is a feasible alternative to other algorithms in practice.

#### A. Group I : Welded Beam Design Problem Case A

Recently, many methods have been applied to the welded beam design problem case A. Table IV shows basic summary statistics of the results obtained by nine other algorithms and ACO<sub>MV</sub>. Most other algorithms do not reach a success rate of 100% within a maximum number of objective function evaluations ranging from 30 000 (for ( $\mu$ + $\lambda$ )ES [52]) to 200 000 (for CPSO [53]), while ACO<sub>MV</sub> finds the best-known solution value in every run using at most 2303 objective function evaluations (measured across 100 independent trials). The only other algorithm that reaches the best-known solution value in every run is DELC [54]; it does so using in every run at most 20 000 objective function evaluations (measured across 30 independent trials).

Hence,  $ACO_{MV}$  is a very efficient and robust algorithm for this problem. The run-time behavior of  $ACO_{MV}$  on this problems is illustrated also in Fig. 3, where the RLD for this problem is given. The average and minimum number of objective function evaluations for  $ACO_{MV}$  are 2122 and 1888, respectively.

## B. Group II: Pressure Vessel Design Problem Case A, B, C and D

There are four distinct cases (A, B, C, and D) of the pressure vessel design problem defined in the literature. These cases differ by the constraints posed on the thickness of the steel used for the heads and the main cylinder. In case A, B, and C (see Table V),  $ACO_{MV}$  reaches the best-known solution value with a 100% success rate in a maximum of 1737, 1764 and 1666 objective function evaluations, respectively, while other

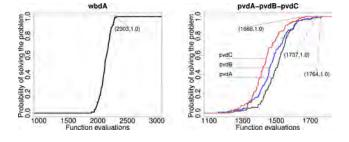


Fig. 3. RLDs of  $ACO_{MV}$  for the welded beam design problem case A and the pressure vessel design problem case A, B and C (wbdA, pvdA, pvdB and pvdC are the abbreviations of those problems, respectively).

#### TABLE V

RESULTS FOR CASE A, B AND C OF THE PRESSURE VESSEL DESIGN PROBLEM.  $f_{Best}$  DENOTES THE BEST OBJECTIVE FUNCTION VALUE. SR<sub>B</sub> DENOTES THE SUCCESS RATE OF REACHING THE BEST KNOWN SOLUTION VALUE. FES DENOTES THE MAXIMUM NUMBER OF OBJECTIVE FUNCTION EVALUATIONS IN EACH ALGORITHM RUN. FOR

 $ACO_{MV}$  we Report in Parenthesis the Largest Number of Objective Function Evaluations it Required in any of the 100 Independent Runs ( $ACO_{MV}$  Reached in each Run the Best Known Solution Value). Given is also the Average Number of Objective Function Evaluations of the Successful Runs. "-"

MEANS THAT THE INFORMATION IS NOT AVAILABLE

Case A	NLIDP	MIDCP	DE	ACOnoR	ACO <sub>MV</sub>		
Case A	[45]	[59]	[60]	$ACO^{noR}_{MV}$	ACOMV		
$f_{Best}$	7 867.0	7 790.588	7019.031	7019.031	7019.031		
$SR_B$	-	-	89.2%	100%	100%		
FEs	-	-	10 000	(1737)	(1737)		
				(1500.0)	(1500.0)		
Case B	NLIDP	SLA	GA	DE	HSIA	AconoR.	100
Case B	[45]	[61]	[62]	[60]	[8]	$ACO_{MV}^{noR}$	$ACO_{MV}$
$f_{Best}$	7982.5	7 197.734	7 207.497	7 197.729	7 197.9	7 197.729	7 197.729
$SR_B$	-	-	-	90.2%	-	100%	100%
FEs	-	-	-	10 000	-	(1764)	(1764)
						(1470.48)	(1470.48)
Case C	NLMDP	EP	ES	DE	CHOPA	LCOD0R	100
Case C	[63]	[64]	[65]	[60]	[66]	$ACO_{MV}^{noR}$	ACO <sub>MV</sub>
$f_{Best}$	7 127.3	7 108.616	7 006.9	7 006.358	7 006.51	7 006.358	7 006.358
$SR_B$	-	-	-	98.3%	-	100%	100%
FEs	-	-	4800	10 000	10 000	(1666)	(1666)
						(1433.42)	(1433.42)

algorithms do not reach a success rate of 100% with respect to the best-known solution value even after many more objective function evaluations. The run-time behavior of  $ACO_{MV}$  is illustrated in Fig. 3, where the RLDs for these problems are given.

Case D is more difficult to solve due to the larger range of side constraints for decision variables. Therefore, Case D was analyzed in more detail in recent literature. We limit  $ACO_{MV}$  to use a maximum number of 30 000 objective function evaluations, the same as done for several other approaches from the literature. Table VI shows clearly the second best performing algorithm for what concerns the average and the worst objective function values. In fact,  $ACO_{MV}$  reaches a 100% success rate (measured over 100 independent runs) at 30 717 objective function evaluations, while at 30 000 evaluations it reached a success rate of 98%, which is slightly lower than the success rate of 100% reported by DELC [54]. In fact, on this problem,  $ACO_{MV}$  actually profits from the possible restarts of the algorithm, as the slightly worse results of  $ACO_{MV}^{noR}$  show. The run-time behavior of  $ACO_{MV}$  is illustrated in Fig. 4, where

#### TABLE VI

BASIC SUMMARY STATISTICS FOR THE PRESSURE VESSEL DESIGN PROBLEM CASE D. THE BEST-KNOWN OBJECTIVE FUNCTION VALUE IS  $6059.7143. f_{Best}, f_{Mean}$  and  $f_{Worst}$  DENOTES THE BEST, MEAN AND WORST OBJECTIVE FUNCTION VALUES, RESPECTIVELY. Sd DENOTES THE STANDARD DEVIATION OF THE MEAN OBJECTIVE FUNCTION VALUE. FES DENOTES THE MAXIMUM NUMBER OF OBJECTIVE FUNCTION EVALUATIONS IN EACH ALGORITHM RUN. "-" MEANS THAT THE INFORMATION IS NOT AVAILABLE

Mathada	6	£	f	6.1	EE.
Methods	$f_{Best}$	$f_{Mean}$	$f_{Worst}$	Sd	FEs
GA1 [44]	6288.7445	6293.8432	6308.1497	7.413E+00	-
GA2 [55]	6 059.9463	6177.2533	6469.3220	1.309E + 02	80 000
$(\mu + \lambda)$ ES [52]	6059.7143	6379.9380	-	2.10E + 02	30 000
CPSO [53]	6061.0777	6147.1332	6363.8041	8.645E+01	200000
HPSO [57]	6059.7143	6099.9323	6288.6770	8.620E+01	81 000
RSPSO [67]	6059.7143	6066.2032	6100.3196	1.33E+01	30 000
CLPSO [11]	6059.7143	6066.0311	-	1.23E+01	60 000
DELC [54]	6059.7143	6059.7143	6059.7143	0	30 000
ABC [58]	6059.7143	6245.3081	-	2.05E+02	30 000
$ACO_{MV}^{noR}$	6059.7143	6065.7923	6089.9893	1.22E+01	30 000
ACO <sub>MV</sub>	6059.7143	6 059.7164	6059.9143	1.94E - 02	30 000

the RLD for this problem is given. The average and minimum number of objective function evaluations is 9448 and 1726, respectively.

It is noteworthy that DELC [54] reaches the aforementioned performance using parameter settings that are specific for each test problem, while we use a same parameter setting for all test problems. Using instance specific parameter settings potentially biases the results in favor of the DELC algorithm. In a practical setting, one would not know *a priori* which parameter setting to apply before actually solving the problem. Thus, there are methodological problems in the results presented for DELC [54].

## C. Group II: Coil Spring Design Problem

Most of the research reported in the literature considering the coil spring design problem focused on reaching the bestknown solution or improving the best-known one. Only recent work [60], [68] gave some attention to the number of objective functions evaluations necessary to reach the best-known solution. A comparison of the obtained results is presented in Table VII. Only a differential evolution algorithm [60] and ACO<sub>MV</sub> obtained the best-known objective function value, 2.65856. At 8000 evaluations, ACO<sub>MV</sub> reached a success rate of 74%, which is lower than the success rate of 95% reported by the DE algorithm of [60]; However,  $ACO_{MV}$  reaches a 100% success rate with 19588 objective function evaluations because it can profit from the possibility of algorithm restarts, which generally occur after the stopping criterion of 8000 algorithm evaluations. The run-time behavior of  $ACO_{MV}$  is illustrated in Fig. 4, where the RLD for this problem is given. The average and minimum number of objective function evaluations of ACO<sub>MV</sub> are 9948 and 1726, respectively. It is important to note that the DE algorithm of [60] was not designed to handle categorical variables. Another DE algorithm proposed in [68] did not report a success rate, but the corresponding objective function values were reported to be in the range of [2.658565, 2.658790] and the number of objective

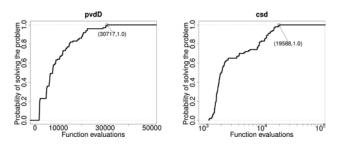


Fig. 4. RLDs of  $ACO_{MV}$  for the pressure vessel design problem case D and the coil spring design problem (pvdD and csd are the abbreviations of those problems, respectively).

### TABLE VII

RESULTS FOR THE COIL SPRING DESIGN PROBLEM.  $f_{Best}$  Denotes the Best Objective Function Value. SR<sub>B</sub> Denotes the Success Rate of Reaching the Best Known Solution Value. FES Denotes the Maximum Number of Objective Function Evaluations in Each

ALGORITHM RUN. FOR ACO<sub>MV</sub> WE REPORT IN PARENTHESIS THE LARGEST NUMBER OF OBJECTIVE FUNCTION EVALUATIONS IT REQUIRED IN ANY OF THE 100 INDEPENDENT RUNS (ACO<sub>MV</sub> REACHED IN EACH RUN THE BEST KNOWN SOLUTION VALUE). "--" MEANS THAT THE INFORMATION IS NOT AVAILABLE

Algs	NLIDP [45]	GA [69]	GA [62]	DE [60]	HSIA [8]	DE [68]	$ACO_{MV}^{noR}$	$ACO_{\mathbf{MV}}$
N	10	9	9	9	9	9	9	9
D [inch]	1.180701	1.2287	1.227411	1.223041	1.223	1.223044	1.223041	1.223041
d [inch]	0.283	0.283	0.283	0.283	0.283	0.283	0.283	0.283
$f_{Best}$	2.7995	2.6709	2.6681	2.65856	2.659	2.658565	2.65856	2.65856
$SR_B$	-	-	-	95.0%	-		74%	74% (100%)
FEs	-	-		8 0 0 0	-	-	8 0 0 0	8 000 (19 588)

TABLE VIII Comparison of the Best Fitness Value for the Thermal Insulation Systems Design Problem

Objective function	MVP [16]	FMGPS [19]	$ACO_{MV}^{noR}$	$ACO_{MV}$
Power $\left(\frac{PL}{A}\left(\frac{W}{cm}\right)\right)$	25.294	25.58	24.148	24.148

function evaluations varies in the range [539 960, 3711 560], thus showing a clearly worse performance than  $ACO_{MV}$ .

## D. Group III: Thermal Insulation Systems Design Problem

The thermal insulation systems design problem is one of the engineering problems used in the literature that deals with categorical variables. In previous studies, the categorical variables describing the type of insulators used in different layers were not considered as optimization variables but rather as parameters. Only the more recent work of Kokkolaras et al. [16] and Abramson et al. [19], which are able to handle such categorical variables properly, consider these variables for optimization. Research focuses on improving the best-known solution value for this difficult engineering problem. ACO<sub>MV</sub> reaches a better solution than MVP [16] and FMGPS [19]; Table VIII presents a new best-known objective function value of 24.148, obtained by  $ACO_{MV}$ . The corresponding solution, which has 22 continuous variable values and 11 categorical variable values, is given in the supplementary information page mentioned above. The evolution of the best solution as a function of number of objective function evaluations of  $ACO_{MV}$  is shown in Fig. 5. In fact, as the number of objective

#### TABLE IX

BASIC SUMMARY STATISTICS FOR WELDED BEAM DESIGN PROBLEM CASE B.  $f_{Best}$  and  $f_{Mean}$  Denotes the Best and Mean Objective Function Values, Respectively. Sd Denotes the Standard Deviation of the Mean Objective Function Value. Mean-FES-Success Denotes the Average Number of Evaluations of the Successful Runs. "--" Means that the INFORMATION IS NOT AVAILABLE

Methods	$f_{Best}$	$f_{Mean}$	Sd	Mean-FEs-Success
GeneAS [46]	1.9422	-	-	-
RSPSO [67]	1.9421	-	-	-
PSOA[10]	1.7631	1.7631	0	6 570
CLPSO [11]	1.5809	1.7405	2.11E-01	-
$ACO_{MV}^{noR}$	1.5029	1.52	4.69E-02	985
ACOMV	1.5029	1.5029	0	1 4 3 6




Fig. 5. Development of the best solution quality over the number of function evaluations for  $ACO_{MV}$  on the thermal insulation systems design problem.




Fig. 6. RLDs of  $ACO_{MV}$  for the welded beam design problem case B (wbdB is its abbreviation).

function evaluations increases, the solution quality continues to improve. At 50 000 objective function evaluations,  $ACO_{MV}$  reaches the new best-known solution value 24.148.

## E. Group IV: Welded Beam Design Problem Case B

The welded beam design problem case B is taken from Deb and Goyal [46] and Dimopoulos [10]. It is a variation of case A and it includes ordinal and categorical variables. Table IX shows that ACO<sub>MV</sub> reaches a new best-known solution value with a 100% success rate. Additionally, the average number of objective function evaluations required by ACO<sub>MV</sub> is also fewer than that of PSOA [10]. If restarts are not used, as done in version ACO<sup>*noR*</sup><sub>MV</sub>, then slightly worse average results are obtained, which, however, are still much better than those of the other algorithms. The run-time behavior of ACO<sub>MV</sub> is illustrated in Fig. 6.

## VI. CONCLUSION

In this paper, we have introduced  $ACO_{MV}$ , an ant colony optimization algorithm for tackling mixed-variable optimiza-

tion problems.  $ACO_{MV}$  integrates a continuous optimization solver  $(ACO_{\mathbb{R}})$ , a continuous relaxation approach  $(ACO_{MV}$ -o) and a categorical optimization approach  $(ACO_{MV}$ -c) to solve continuous and mixed-variable optimization problems.

We also proposed artificial mixed-variable benchmark functions. These provide a sufficiently controlled environment for the investigation of the performance of mixed-variable optimization algorithms, and a training environment for automatic parameter tuning. Based on the benchmark functions, a rigorous comparison between ACO<sub>MV</sub>-o and ACO<sub>MV</sub>-c was conducted, which confirmed our expectation that ACO<sub>MV</sub>-o is better than ACO<sub>MV</sub>-c for ordinal variables, while ACO<sub>MV</sub>-c is better than ACO<sub>MV</sub>-o for categorical variables.

The experimental results for real-world engineering problems illustrate that ACO<sub>MV</sub> not only can tackle various classes of decision variables robustly but, in addition, that it is efficient in finding high-quality solutions. In the welded beam design case A,  $ACO_{MV}$  is the one of the two available algorithms that reach the best-known solution with a 100% success rate; in the pressure vessel design problem case A, B, and C, ACO<sub>MV</sub> is the only available algorithm that reaches the best-known solution with a 100% success rate. In these four problems, ACO<sub>MV</sub> does so using fewer objective function evaluations than those used by the competing algorithms. In the pressure vessel design problem case D,  $ACO_{MV}$  is one of the two available algorithms that reach the best-known solution with a 100% success rate, and it does so using only slightly more objective function evaluations than the other algorithm, which uses problem specific parameter tuning to boost algorithm performance. In the coil spring design problem, ACO<sub>MV</sub> is the only available algorithm that reaches the best-known solution with a 100% success rate. In the thermal insulation systems design problem, ACO<sub>MV</sub> obtains a new best solution, and in the welded beam design problem case B, ACO<sub>MV</sub> obtains a new best solution with a 100% success rate in fewer evaluations than those used by the other algorithms.

The ACO<sub>MV</sub> solution archive provides a flexible framework for resizing the population size and hybridization with a local search procedure to improve solutions in the archive. Thus, it would be interesting to use mechanisms such as an incremental population size and local search to further boost performance [27], [70]. We also intend to integrate or develop an effective constraint-handling technique for ACO<sub>MV</sub> in order to tackle constrained mixed-variable optimization problems [71], [72]. A promising application for ACO<sub>MV</sub> are algorithm configuration problems [31], in which typically, not only the setting of numerical parameters but that of categorical parameters as well needs to be determined. To do so, we will integrate ACO<sub>MV</sub> into the irace framework [73].

## APPENDIX A

### ANALYSIS OF ACOMV-O AND ACOMV-C

In this section, we verify the relevance of the design choice we have taken in  $ACO_{MV}$ , namely combining a continuous relaxation approach,  $ACO_{MV}$ -o, and a native categorical optimization approach,  $ACO_{MV}$ -c, in one single algorithm. We analyze the performance of  $ACO_{MV}$ -o and  $ACO_{MV}$ -c on two

#### TABLE X

COMPARISON BETWEEN ACO<sub>MV</sub>-O, ACO<sub>MV</sub>-C AND UNIFORM RANDOM SEARCH (URS) FOR TWO SETUPS OF DISCRETE VARIABLES. FOR EACH

COMPARISON, WE GIVE THE FREQUENCY WITH WHICH THE FIRST MENTIONED ALGORITHM IS STATISTICALLY SIGNIFICANTLY BETTER,

INDISTINGUISHABLE, OR WORSE THAN THE SECOND ONE

	1st setup Ordinal variables	2nd setup Categorical variables
ACO <sub>MV</sub> -o vs. ACO <sub>MV</sub> -c	0.63, 0.35, 0.02	0.07, 0.00, 0.93
ACO <sub>MV</sub> -o vs. URS	0.98, 0.02, 0.00	0.78, 0.12, 0.10
ACO <sub>MV</sub> -c vs. URS	0.93, 0.07, 0.00	0.96, 0.04, 0.00

sets of the mixed-variable benchmark functions that were proposed in Section IV. The first set of benchmark functions involves continuous and ordinal variables. The second set of benchmark functions involves continuous and categorical variables.

1) Experimental Setup: For the two settings described in Section IV, we evaluate the performance of  $ACO_{MV}$ o and  $ACO_{MV}$ -c on six benchmark functions with different numbers *t* of discrete points in the discretization,  $t \in$ {2, 5, 10, 20, 30, ..., 90, 100, 200, 300, ..., 900, 1000}, and dimensions 2, 6 and 10; this results in 18 groups of experiments (six benchmark functions and three dimensions) for the first and the second set of benchmark functions. In this paper, half of the dimensions are continuous variables and the other half are discrete variables. The continuous variables in these benchmark functions are handled by  $ACO_{MV}$ -c, respectively.

To ensure a fair comparison in every group of experiments,

we tuned the parameters of  $ACO_{MV}$ -o and  $ACO_{MV}$ -c using Iterated F-Race [30], [31] with the same tuning budget on a training set of benchmark functions.

The training set involves ordinal and categorical variables with a random number of t discrete points,  $t \in$ {2, 5, 10, 20, 30, ..., 90, 100, 200, 300, ..., 900, 1000}. In a test phase, we conducted experiments with benchmark functions different from those used in the training phase. The comparisons for each possible number t of discrete points were performed independently in each experiment group (defined by benchmark function and dimension). In total, we conducted  $378 = 21 \times 6 \times 3$  comparisons for ordinal and categorical variables, respectively. In each experiment, we compare ACO<sub>MV</sub>-o and ACO<sub>MV</sub>-c without restart mechanism by measuring the solution quality obtained by 50 independent runs. A uniform random search (URS) method [74] is included as a baseline for comparison. It consists in sampling search points uniformly at random in the search domain and keeping the best solution found.

2) Comparison Results: Table X summarizes the results of the comparison between ACO<sub>MV</sub>-o, ACO<sub>MV</sub>-c and URS for ordinal and categorical variables. The Wilcoxon rank-sum test at the 0.05  $\alpha$ -level is used to test the statistical significance of the differences in each of the 378 comparisons. In the case of ordinal variables, the statistical analysis revealed that in 63% of the 378 comparisons, ACO<sub>MV</sub>-o reaches

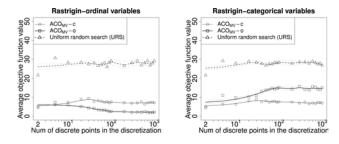


Fig. 7. Plot shows the average objective function values obtained by  $ACO_{MV}$ -o and  $ACO_{MV}$ -c on the 6-D function  $f_{Rastrigin_{MV}}$  after 10000 evaluations, with the number t of discrete points in the discretization  $t \in$ {2, 5, 10, 20, 30, ..., 90, 100, 200, 300, ..., 900, 1000}.

statistically significantly better solutions than ACO<sub>MV</sub>-c; in 2% of the experiments, ACO<sub>MV</sub>-c is statistically significantly better than ACO<sub>MV</sub>-o; and in the remaining 35% of the cases, there was no statistically significant difference. As expected, both ACO<sub>MV</sub>-o and ACO<sub>MV</sub>-c outperform URS: they perform significantly better in 98% and 93% of the cases, respectively, and they never obtain statistically significantly worse results than URS. In the case of categorical variables, the statistical analysis revealed that in 93% of the 378 comparisons, ACO<sub>MV</sub>-c reaches statistically significantly better solutions than ACO<sub>MV</sub>-o, and in 7% of the experiments, ACO<sub>MV</sub>-o is statistically significantly better than ACO<sub>MV</sub>-c. Again, both ACO<sub>MV</sub>-o and ACO<sub>MV</sub>-c outperform URS. They perform better in 96% and 78% of the cases, respectively, and ACO<sub>MV</sub>-c never obtains statistically significantly worse results than URS.

These experiments confirm our expectation that ACO<sub>MV</sub>-o is more effective than ACO<sub>MV</sub>-c on problems with ordinal variables, while ACO<sub>MV</sub>-c is more effective than ACO<sub>MV</sub>-o on problems with categorical variables.

In Fig. 7, the comparisons on  $f_{Rastrigin_{MV}}$  are shown. As seen in the figure, the categorical optimization approach,  $ACO_{MV}$ -c, reaches approximately the same objective function values no matter whether the discrete variables are ordinal or categorical. The continuous relaxation approach ACO<sub>MV</sub>-o performs better than ACO<sub>MV</sub>-c in the case of ordinal variables, but its performance is not as good when applied to the categorical case.

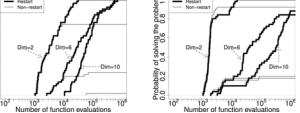
#### APPENDIX B

#### EFFECTIVENESS OF THE RESTART MECHANISM

Here we show that ACO<sub>MV</sub>'s restart mechanism really helps in improving its performance. We conducted 50 independent runs using a maximum of 1 000 000 evaluations in each run.

In Fig. 8, we show ACO<sub>MV</sub>'s run-length distributions (RLDs, for short) on two multimodal functions  $f_{Ackley_{MV}}$  and  $f_{Griewank_{MV}}$  with continuous and categorical variables with t =100 discrete points. An empirical RLD gives the estimated cumulative probability distribution for finding a solution of a certain quality as a function of the number of objective function evaluations. (For more information about RLDs, see [47].) As expected, ACO<sub>MV</sub>'s performance is strongly improved by the restart mechanism. For example, in the case of  $f_{Ackley_{MV}}$  in two, six, and ten dimensions, ACO<sub>MV</sub> reaches a solution whose objective function value is equal to or less than 1.00E-10





Ackley- categorical variabl

Probability of solving the proble 0.0 0.2 0.4 0.6 0.8

Fig. 8. RLDs obtained by ACO<sub>MV</sub> with and without restarts. The solution quality threshold is 1.00E-10. Dim indicates the dimensionality of the benchmark problem. Half of the dimensions are categorical variables and the other half are continuous variables.

with probability 1 or 100% success rate, and in the case of  $f_{Griewank_{MV}}$  in two, six, and ten dimensions, ACO<sub>MV</sub> reaches a solution whose objective function value is equal to or less than 1.00E–10 with probability 1, 0.82 and 0.85, respectively. Without restart, ACO<sub>MV</sub> stagnates at much lower success rates.

#### APPENDIX C

#### PERFORMANCE ON BENCHMARK FUNCTIONS

We evaluate ACO<sub>MV</sub> on the two setups of artificial mixedvariable benchmark functions with dimensions two, six and ten. Half of the dimensions are discrete variables and the other half are continuous variables. Table XI gives the numerical results of ACO<sub>MV</sub>. The results are again measured across 50 independent runs of 1 million objective function evaluations for instances with t = 100 discrete points. ACO<sub>MV</sub> found a solution whose objective function value is equal to or less than 1.00E-10 with 100% success rate in all the two dimensional benchmark functions. ACO<sub>MV</sub> found solutions of the same quality (function value equal to 1.00E-10) for each of the six dimensional benchmark function at least once. On the ten dimensional benchmark functions with ordinal variables, ACO<sub>MV</sub> found the optimal solution of  $f_{Ackley_{MV}}$ ,  $f_{Rosenbrock_{MV}}$ ,  $f_{Sphere_{MV}}$  and  $f_{Griewank_{MV}}$ . On the ten dimensional benchmark functions with categorical variables, ACO<sub>MV</sub> found the optimal solution of  $f_{Ackley_{MV}}$ ,  $f_{Sphere_{MV}}$  and  $f_{Griewank_{MV}}$ . Over dimension two, six, and ten, ACO<sub>MV</sub> obtained 100% success rate when applied to solve  $f_{Ackley_{MV}}$  and  $f_{Sphere_{MV}}$  with both setups, and obtained more than 80% success rate when applied to  $f_{Griewank_{MV}}$  with both setups.

#### APPENDIX D

#### ANALYSIS OF EQUATION (6)

To illustrate the influence of alternative choices for (6) and its parameter settings, we perform three experiments on two multimodal functions  $f_{Ackley_{MV}}$  and  $f_{Griewank_{MV}}$  with continuous and categorical variables with t = 100 discrete points. The three experiments are based on the following alternative choices for (6) and its parameter settings. 1) We modify (6) to

$$w_{l} = \begin{cases} \omega_{j_{l}}, & if(u_{l}^{i} > 0) \\ 0, & if(u_{l}^{i} = 0). \end{cases}$$
(9)

TABLE XI

EXPERIMENTAL RESULTS OF  $ACO_{MV}$  WITH DIMENSIONS D = 2, 6, 10. F1 - F6 REPRESENT  $f_{Ellipsoid_{MV}}$ ,  $f_{Ackley_{MV}}$ ,  $f_{Rastrigin_{MV}}$ ,  $f_{Rosenbrock_{MV}}$ ,  $f_{Sphere_{MV}}$ , and  $f_{Griewank_{MV}}$ , Respectively. The values below 1.00E-10 are approximated to 0.00E+00 and are highlighted in **bold** face

#### Two setups of d D Function Ordinal variables Cat orical variable Median Max. Min Median Max Avg. Avg 0.00e+00 0.00e+00 0.00e+00 0.00e+00 0.00e + 00 0.00e + 00 0.00e + 00 0.00e + 000.00e+00 0.00e+00 0.00e+00 0.00e+00 0.00e+00 0.00e+00 0.00e+00 0.00e+ F20.00e+00 0.00e+00 0.00e+00 0.00e+00 F30.00e+00 0.00e+00 0.00e+00 0.00e+00 $F_4$ 0.00e+00 2 F50.00e + 00 0.00e + 00 0.00e + 00 0.00e + 000.00e+00 0.00e+00 0.00e+00 0.00e+00 0.00e+00 0.00e+00 0.00e+00 0.00e+00 F68.47e-03 0.00e+00 1.65e-01 0.00e+00 1.31e+00 4.13e-01 1.26e+01 0.00e+00 F1F2**0.00e+00 0.00e+00 0.00e+00 0.00e+00** 1.91+00 1.78e+00 4.38e+00 **0.00e+00** 0.00e+00 0.00e+00 0.00e+00 0.00e+00 2.10e+00 2.29e+00 4.38e+00 0.00e+00 F3F47.82e-01 0.00e+00 1.04e+01 0.00e+00 1.00e+01 6.90e+00 5.95e+01 0.00e+00 $F_{5}$ 0.00e+00 0.00e+00 0.00e+00 0.00e+00 0.00e+00 0.00e+00 0.00e+00 0.00e+00F62.43e-07 0.00e+00 1.22e-05 0.00e+00 8.41e-04 0.00e+00 1.26e-02 0.00e+00 7.32e+00 1.99e+00 1.40e+00 1.10e+01 1.17e 1.20e+01 F20.00e + 00 0.00e + 00 0.00e + 00 0.00e + 000.00e+00 0.00e+00 0.00e+00 0.00e+00 1.37e+01 1.48e+01 2.46e+01 2.93e+00 1.23e+01 1.32e+01 3.74e+01 0.00e+00 1.03e+01 9.65e+00 2.03e+01 3.77e+00 F44.37e+01 1.91e+01 1.80e+02 1.03e+01 $0.00e{+}00 \hspace{0.1cm} 0.00e{+}00 \hspace{0.1cm} 0.00e{+}00 \hspace{0.1cm} 0.00e{+}00$ 0.00e+00 0.00e+00 0.00e+00 0.00e+00 2.54e-03 0.00e+00 4.67e-02 0.00e+00 4.52e-03 0.00e+00 4.67e-02 0.00e+00 F6Ackley- categorical variables Griewank- categorical variables Probability of solving the problen 0.0 0.2 0.4 0.6 0.8 1

Probability of solving the prob 0.0 0.2 0.4 0.6 0.8 10 10 10<sup>3</sup> 10<sup>4</sup> 10<sup>5</sup> Number of function evaluations 10<sup>3</sup> 10<sup>4</sup> 10 Number of function evaluation 10<sup>5</sup> ations

Fig. 9. RLDs obtained by the two  $ACO_{MV}$  variants with (6) and (9) in 50 independent runs. The solution quality threshold is 1.00E-10. Dim indicates the dimensionality of the benchmark problem. Half of the dimensions are categorical variables and the other half are continuous variables.

That is, we omit the terms  $u_l^i$  and  $\frac{q}{n}$  in (6). 2) We modify (6) to

$$w_{l} = \begin{cases} \frac{\omega_{j_{l}}}{u_{l}^{i}}, & if(u_{l}^{i} > 0) \\ 0, & if(u_{l}^{i} = 0). \end{cases}$$
(10)

That is, we omit the term  $\frac{q}{\eta}$  in (6).

3) We use five different values of parameter q in (6); in particular, we choose  $q \in \{0.01, 0.1, 1, 10, 100\} \times 0.05099$ , where 0.05099 is the setting obtained in the parameter tuning (see Table II).

We tuned the parameters of two versions of  $ACO_{MV}$  that use the two alternative equations (9) and (10), respectively, by the same automatic tuning procedure used for tuning the original  $ACO_{MV}$  with (6) to ensure a fair comparison; for the experiments with alternative settings of parameter q, the other parameters were kept to the values shown in Table II. The detailed experimental results of the comparisons of the resulting comparisons are given in the supplementary information page http://iridia.ulb.ac.be/supp/IridiaSupp2011-022.

Summary information based on RLDs are given in Figs. 9 and 10. The results of experiment 1) show that the RLDs obtained by using (6) clearly dominate those obtained by using (9). In fact, the success rates obtained by (9) in dimensions

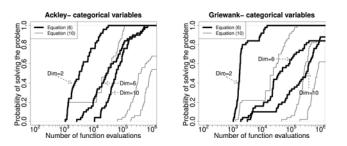


Fig. 10. RLDs obtained by the two ACO<sub>MV</sub> variants with (6) and (10) in 50 independent runs. The solution quality threshold is 1.00E-10. Dim indicates the dimensionality of the benchmark problem. Half of the dimensions are categorical variables and the other half are continuous variables. The RLDs obtained by ACO<sub>MV</sub> with (10) in dimensions two, six and ten are correspond to the left-most, the middle and the right-most RLDs for label "Equation (10)."

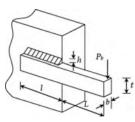


Fig. 11. Schematic view of welded beam design problem case A [49].

six and ten are zero and, therefore, not shown in Fig. 9. The same conclusions hold for experiment 2): The RLDs obtained by using (6) dominate those obtained by using (10) in all cases, illustrating in this way the benefit of (6). Similar results are obtained in experiment 3), that is, the setting q = 0.05099 outperforms the other settings. The only exception is for the problems in dimension two, where a setting of q = $10 \times 0.05099$  is competitive to q = 0.05099. Detailed results are available at http://iridia.ulb.ac.be/supp/IridiaSupp2011-022.

#### APPENDIX E

## MATHEMATICAL FORMULATION OF ENGINEERING BENCHMARK PROBLEMS

3) Welded Beam Design Problem Case A: The mathematical formulation of the welded beam design problem is given in Table XII. The schematic view of this problem is shown in Fig. 11.

Welded Beam Design Problem Case B: The welded 4) beam design problem case B is a variation of case A. It is extended to include two types of welded joint configuration and four possible beam materials. The changed places are shown in (11) and Table XIII.

$$\min_{x_{max}} f(\vec{x}) = (1+c_1) x_1^2 x_2 + c_2 x_3 x_4 (14+x_2) \sigma(\vec{x}) - S \leq 0 J = 2 \left\{ \sqrt{2} x_1 x_2 \left[ \frac{x_2^2}{12} + \left( \frac{x_1 + x_3}{2} \right)^2 \right] \right\}, \text{ if } x_6 : \text{twoside} J = 2 \left\{ \sqrt{2} x_1 \left[ \frac{(x_1 + x_2 + x_3)^2}{12} \right] \right\}, \text{ if } x_6 : \text{fourside} \tau_{max} = 0.577 \cdot S.$$
 (11)

TABLE XII MATHEMATICAL FORMULATION OF WELDED BEAM DESIGN PROBLEM CASE A




TABLE XIII Material Properties for the Welded Beam Design Problem Case B

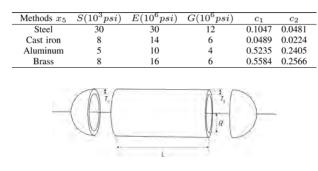


Fig. 12. Schematic view of the pressure vessel to be designed

5) Pressure Vessel Design Problem: The pressure vessel design problem requires designing a pressure vessel consisting of a cylindrical body and two hemispherical heads such that the manufacturing cost is minimized subject to certain constraints. The schematic picture of the vessel is presented in Fig. 12. There are four variables for which values must be chosen: the thickness of the main cylinder  $T_s$ , the thickness of the heads  $T_h$ , the inner radius of the main cylinder R, and the length of the main cylinder L. While variables R and L are continuous, the thickness for variables  $T_s$  and  $T_h$  may be chosen only from a set of allowed values, these being the integer multiples of 0.0625 inch. The mathematical formulation of the four cases A, B, C, and D is given in Table XIV.

6) Coil Spring Design Problem: The problem consists in designing a helical compression spring that holds an axial and constant load. The objective is to minimize the volume of the spring wire used to manufacture the spring. A schematic of the coil spring to be designed is shown in Fig. 13. The decision variables are the number of spring coils N, the outside

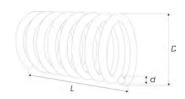


Fig. 13. Schematic view of the coil spring to be designed.

#### TABLE XIV

MATHEMATICAL FORMULATION THE CASES (A, B, C AND D) OF THE PRESSURE VESSEL DESIGN PROBLEM

No	Case A	Case B	Case C	Case D					
r	$\min f = 0.6224 T_s RL + 1.7781 T_h R^2 + 3.1611 T_s^2 L + 19.84 T_s^2 R$								
$g_1$									
$\frac{g_1}{g_2}$		$-T_h + 0.009$							
$g_3$	-	$-\pi R^2 L - \frac{4}{3}\pi R^3 +$	$-750 \cdot 1728 \le$	0					
$g_4$		L - 240							
$g_5$		$1.125 \le T_s \le 12.5$		$0 \le T_s \le 100$					
	$0.6 \le T_h \le 12.5$		$_{h} \le 12.5$	$0 \le T_h \le 100$					
$\frac{g_7}{g_8}$		$0.0 \le R \le 240$		$10 \le R \le 200$					
$g_8$		$0.0 \le L \le 240$		$10 \le L \le 200$					

TABLE XV

STANDARD WIRE DIAMETERS AVAILABLE FOR THE SPRING COIL

Allowed wire diameters [inch]						
0.0090	0.0095	0.0104	0.0118	0.0128	0.0132	
0.0140	0.0150	0.0162	0.0173	0.0180	0.0200	
0.0230	0.0250	0.0280	0.0320	0.0350	0.0410	
0.0470	0.0540	0.0630	0.0720	0.0800	0.0920	
0.1050	0.1200	0.1350	0.1480	0.1620	0.1770	
0.1920	0.2070	0.2250	0.2440	0.2630	0.2830	
0.3070	0.3310	0.3620	0.3940	0.4375	0.5000	

diameter of the spring D, and the spring wire diameter d. The number of coils N is an integer variable, the outside diameter of the spring D is a continuous one, and finally, the spring wire diameter d is a discrete variable, whose possible values are given in Table XV. The mathematical formulation is in Table XVI.

7) Thermal Insulation Systems Design Problem: The schema of a thermal insulation system is shown in Fig. 14. Such a thermal insulation system is characterized by the number of intercepts, the locations and temperatures of the intercepts, and the types of insulators allocated between each pair of neighboring intercepts. In the thermal insulation system, heat intercepts are used to minimize the heat flow from a hot to a cold surface. The heat is intercepted by imposing a cooling temperature  $T_i$  at locations  $x_i$ , i = 1, 2, ..., n.

The basic mathematical formulation of the classic model of thermal insulation systems is defined in Table XVII. The effective thermal conductivity k of all these insulators varies with the temperature and does so differently for different materials. Considering that the number of intercepts n is defined in advance, and based on the model presented (n=10), we may define the following problem variables:

- 1)  $I_i \in \mathbf{M}, i = 1, ..., n + 1$ : the material used for the insulation between the (i 1)th and the *i*th intercepts (from a set of **M** materials).
- 2)  $\Delta x_i \in \mathbb{R}_+$ , i = 1, ..., n+1: the thickness of the insulation between the (i 1)th and the *i*th intercepts.
- 3)  $\Delta T_i \in \mathbb{R}_+$ , i = 1, ..., n+1: the temperature difference of the insulation between the (i-1)th and the *i*th intercepts.

Fig. 14. Schematic view of the thermal insulation system.

#### TABLE XVI

MATHEMATICAL FORMULATION FOR THE COIL SPRING DESIGN PROBLEM

$\min f_c(N, D, d) = \frac{\pi^2 D d^2(N+2)}{4}$				
	Constraint			
$g_1$	$\frac{\frac{8 C_f F_{\max} D}{\pi d^3} - S \le 0}{\pi d^3}$			
$g_2$	$l_f - l_{\max} \le 0$			
$g_3$	$d_{\min} - d \le 0$			
$g_4$	$D - D_{\max} \le 0$			
$g_5$	$3.0 - \frac{D}{d} \le 0$			
$g_6$	$\sigma_p - \sigma_{pm} \le 0$			
$g_7$	$\sigma_p + \frac{F_{\max} - F_p}{K} + 1.05(N+2)d - l_f \le 0$			
$g_8$	$\sigma_w - \frac{F_{\max} - F_p}{K} \le 0$			
where	$C_f = \frac{4\frac{D}{d}-1}{4\frac{D}{d}-4} + \frac{0.615d}{D}$			
	$K = \frac{Gd^4}{8 \frac{ND^3}{ND^3}}$ $\sigma_p = \frac{F_p}{K}$			
	$\sigma_p = \frac{r_p}{K}$			
	$l_f = \frac{F_{\text{max}}}{K} + 1.05(N+2)d$			

#### TABLE XVII

MATHEMATICAL FORMULATION FOR THE THERMAL INSULATION SYSTEMS DESIGN PROBLEM

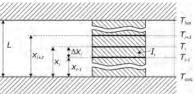
$f(\mathbf{x}, \mathbf{T}) = \sum_{i=1}^{n} P_i \qquad \qquad$				
	$= \sum_{i=1}^{n} AC_i \left( \frac{T_{\text{hot}}}{T_i} - 1 \right) \left( \frac{\int_{T_i}^{T_i+1} k dT}{\Delta x_i} - \frac{\int_{T_i-1}^{T_i} k dT}{\Delta x_{i-1}} \right)$			
	Constraint			
$g_1$	$\Delta x_i \ge 0, \ i = 1,, n+1$			
$g_2$	$T_{\text{cold}} \leq T_1 \leq T_2 \leq \ldots \leq T_{n-1} \leq T_n \leq T_{\text{hot}}$			
$g_3$	$\sum_{i=1}^{n+1} \Delta x_i = L$			
where	$C = 2.5$ if $T \ge 71 \mathrm{K}$			
	C = 4 if $71  K > T > 4.2  K$			
	$C = 5$ if $T \le 4.2$ K			

This way, there are n+1 categorical variables chosen from a set of **M** of available materials. The remaining 2n+2 variables are continuous.

#### REFERENCES

- [1] D. E. Goldberg, Genetic Algorithms in Search, Optimization and Machine Learning, 1st ed. Boston, MA, USA: Addison-Wesley, 1989.
- [2] R. Storn and K. Price, "Differential evolution: A simple and efficient heuristic for global optimization over continuous spaces," J. Global Optimiz., vol. 11, no. 4, pp. 341-359, 1997.
- [3] J. Kennedy and R. C. Eberhart, Swarm Intelligence, San Francisco, CA, USA: Morgan Kaufmann, 2001.
- [4] V. Torczon, "On the convergence of pattern search algorithms," SIAM J. Optimiz., vol. 7, no. 1, pp. 1-25, 1997.
- [5] J. Lampinen and I. Zelinka, "Mixed integer-discrete-continuous optimization by differential evolution-Part 1: The optimization method," in Proc. 5th Int. Mendel Conf. Soft Comput., 1999, pp. 71-76.
- [6] J. Lampinen and I. Zelinka, "Mixed integer-discrete-continuous optimization by differential evolution-Part 2: A practical example," in Proc. 5th Int. Mendel Conf. Soft Comput., 1999, pp. 77-81.
- [7] N. Turkkan, "Discrete optimization of structures using a floating point genetic algorithm," in Proc. Annu. Conf. Canadian Soc. Civil Eng., 2003, pp. 4–7.

- [8] C. Guo, J. Hu, B. Ye, and Y. Cao, "Swarm intelligence for mixedvariable design optimization," J. Zhejiang Univ. Sci., vol. 5, no. 7, pp. 851-860, 2004.
- S. S. Rao and Y. Xiong, "A hybrid genetic algorithm for mixed-discrete [9] design optimization," J. Mech. Design, vol. 127, no. 6, pp. 1100-1112, 2005
- [10] G. G. Dimopoulos, "Mixed-variable engineering optimization based on evolutionary and social metaphors," Comput. Meth. Appl. Mech. Eng., vol. 196, no. 4-6, pp. 803-817, 2007.
- L. Gao and A. Hailu, "Comprehensive learning particle swarm optimizer [11] for constrained mixed-variable optimization problems," Int. J. Comput. Intell. Syst., vol. 3, no. 6, pp. 832-842, 2010.
- [12] M. H. Mashinchi, M. A. Orgun, and W. Pedrycz, "Hybrid optimization with improved tabu search," Appl. Soft Comput., vol. 11, no. 2, pp. 1993-2006, 2011.
- [13] M. A. Abramson, C. Audet, J. W. Chrissis, and J. G. Walston, "Mesh adaptive direct search algorithms for mixed variable optimization," Optimiz. Lett., vol. 3, no. 1, pp. 35-47, 2009.
- [14] K. Deb and M. Goyal, "A flexible optimization procedure for mechanical component design based on genetic adaptive search," J. Mech. Design, vol. 120, no. 2, pp. 162-164, 1998.
- [15] C. Audet and J. E. Dennis, Jr., "Pattern search algorithms for mixed variable programming," SIAM J. Optimiz., vol. 11, no. 3, pp. 573-594, 2001
- [16] M. Kokkolaras, C. Audet, and J. Dennis, Jr., "Mixed variable optimization of the number and composition of heat intercepts in a thermal insulation system," Optimiz. Eng., vol. 2, no. 1, pp. 5-29, 2001.
- [17] J. Ocenasek and J. Schwarz, "Estimation distribution algorithm for mixed continuous-discrete optimization problems," in Proc. 2nd Eur. Int. Symp. Comput. Intell., 2002, pp. 227-232.
- [18] M. A. Abramson, "Pattern search algorithms for mixed variable general constrained optimization problems," Ph.D. dissertation, École Polytech. Montréal, Montreal, QC, Canada, 2002.
- [19] M. A. Abramson, "Mixed variable optimization of a load-bearing thermal insulation system using a filter pattern search algorithm," Optimiz. Eng., vol. 5, no. 2, pp. 157-177, 2004.
- [20] K. Socha and M. Dorigo, "Ant colony optimization for continuous domains," Eur. J. Oper. Res., vol. 185, no. 3, pp. 1155-1173, 2008
- [21] M. Dorigo, "Optimization, learning and natural algorithms (in italian)," Ph.D. dissertation, Dipto. Elettronica, Politecn. Milano, Milan, Italy,
- [22] M. Dorigo, V. Maniezzo, and A. Colorni, "Ant System: Optimization by a colony of cooperating agents," IEEE Trans. Syst., Man, Cybern. B, vol. 26, no. 1, pp. 29-41, Feb. 1996.
- [23] T. Stützle and H. H. Hoos, "MAX-MIN Ant System," Future Generation Comput. Syst., vol. 16, no. 8, pp. 889-914, 2000.
- [24] K. Socha, "ACO for continuous and mixed-variable optimization," in Proc. ANTS 4th Int. Conf. Swarm Intell., LNCS 3172. 2004, pp. 25-36.
- [25] K. Socha, "Ant colony optimization for continuous and mixed-variable domains," Ph.D. dissertation, Univ. Libre de Bruxelles, IRIDIA, Brussels, Belgium, 2008.
- [26] X.-M. Hu, J. Zhang, H. S.-H. Chung, Y. Li, and O. Liu, "SamACO: Variable sampling ant colony optimization algorithm for continuous optimization," IEEE Trans. Syst., Man, Cybern. B, Cybern., vol. 40, no. 6, pp. 1555-1566, Dec. 2010.
- [27] T. Liao, M. A. Montes de Oca, D. Aydin, T. Stützle, and M. Dorigo, "An incremental ant colony algorithm with local search for continuous optimization," in Proc. Genetic Evol. Comput. Conf., 2011, pp. 125-132.
- [28] M. Schlüter, J. A. Egea, and J. R. Banga, "Extended ant colony optimization for non-convex mixed integer nonlinear programming, Comput. Oper. Res., vol. 36, no. 7, pp. 2217-2229, 2009.
- [29] A. Fetanat and G. Shafipour, "Generation maintenance scheduling in power systems using ant colony optimization for continuous domains based 0-1 integer programming," Expert Syst. Applicat., vol. 38, no. 8, pp. 9729-9735, 2011.
- [30] P. Balaprakash, M. Birattari, and T. Stützle, "Improvement strategies for the F-Race algorithm: Sampling design and iterative refinement," in Proc. 4th Int. Conf. Hybrid Metaheuristics, LNCS 4771. 2007, pp. 108-122.
- [31] M. Birattari, Z. Yuan, P. Balaprakash, and T. Stützle, "F-Race and iterated F-Race: An overview," in Experimental Methods for the Analysis of Optimization Algorithms, Bartz-Beielstein et al., Eds. Berlin, Germany: Springer, 2010, pp. 311-336.



- [32] S. Praharaj and S. Azarm, "Two-level non-linear mixed discretecontinuous optimization-based design: An application to printed circuit board assemblies," *Adv. Design Autom.*, vol. 1, no. 44, pp. 307–321, 1992.
- [33] S. Lucidi, V. Piccialli, and M. Sciandrone, "An algorithm model for mixed variable programming," *SIAM J. Optimiz.*, vol. 15, no. 4, pp. 1057–1084, 2005.
- [34] M. Stelmack and S. Batill, "Concurrent subspace optimization of mixed continuous/discrete systems," in *Proc. AIAA/ASME/ASCE/AHS/ASC* 38th Structures, Structural Dyn. Mater. Conf., pp. 1303-1316, 1997.
- [35] K. Abhishek, S. Leyffer, and J. T. Linderoth, "Modeling without categorical variables: A mixed-integer nonlinear program for the optimization of thermal insulation systems," *Optimiz. Eng.*, vol. 11, no. 2, pp. 185–212, 2010.
- [36] M. Zlochin, M. Birattari, N. Meuleau, and M. Dorigo, "Model-based search for combinatorial optimization: A critical survey," *Ann. Oper. Res.*, vol. 131, nos. 1–4, pp. 373–395, 2004.
- [37] P. Larrañaga and J. A. Lozano, Eds., *Estimation of Distribution Algorithms: A New Tool for Evolutionary Computation*. Boston, MA, USA: Kluwer, 2002.
- [38] M. Guntsch and M. Middendorf, "A population based approach for ACO," in *Proc. Workshops Applicat. Evol. Comput.*, LNCS 2279. 2002, pp. 71–80.
- [39] F. Hutter, H. Hoos, K. Leyton-Brown, and T. Stützle, "ParamILS: An automatic algorithm configuration framework," J. Artif. Intell. Res., vol. 36, no. 1, pp. 267–306, 2009.
- [40] P. Suganthan, N. Hansen, J. Liang, K. Deb, Y. Chen, A. Auger, and S. Tiwari, "Problem definitions and evaluation criteria for the CEC 2005 special session on real-parameter optimization," Nanyang Technol. Univ., Nanyang, China, Tech. Rep. 2005005, 2005.
- [41] A. Eiben and T. Bäck, "Empirical investigation of multiparent recombination operators in evolution strategies," *Evol. Comput.*, vol. 5, no. 3, pp. 347–365, 1997.
- [42] M. Birattari, *Tuning Metaheuristics: A Machine Learning Perspective*, Berlin, Germany: Springer, 2009.
- [43] T. Liao, M. A. Montes de Oca, and T. Stützle, "Tuning parameters across mixed dimensional instances: A performance scalability study of Sep-G-CMA-ES," in *Proc. Workshop Scaling Behav. Landscapes, Parameters Algorithms Genetic Evol. Comput. Conf.*, 2011, pp. 703–706.
- [44] C. A. Coello Coello, "Use of a self-adaptive penalty approach for engineering optimization problems," *Comput. Ind.*, vol. 41, no. 2, pp. 113–127, 2000.
- [45] E. Sandgren, "Nonlinear integer and discrete programming in mechanical design optimization," J. Mech. Design, vol. 112, no. 2, pp. 223–229, 1990.
- [46] K. Deb and M. Goyal, "A combined genetic adaptive search (GeneAS) for engineering design," *Comput. Sci. Inform.*, vol. 26, no. 4, pp. 30–45, 1996.
- [47] H. Hoos and T. Stützle, Stochastic Local Search: Foundations and Applications. San Francisco, CA, USA: Morgan Kaufmann, 2004.
- [48] E. Zahara and Y. Kao, "Hybrid Nelder-Mead simplex search and particle swarm optimization for constrained engineering design problems," *Expert Syst. Applicat.*, vol. 36, no. 2, pp. 3880–3886, 2009.
- [49] A. Kayhan, H. Ceylan, M. Ayvaz, and G. Gurarslan, "PSOLVER: A new hybrid particle swarm optimization algorithm for solving continuous optimization problems," *Expert Syst. Applicat.*, vol. 37, no. 10, pp. 6798–6808, 2010.
- [50] M. Črepinšek, S.-H. Liu, and L. Mernik, "A note on teaching-learningbased optimization algorithm," *Inf. Sci.*, vol. 212, no. 0, pp. 79–93, 2012.
- [51] R. V. Rao, V. J. Savsani, and D. P. Vakharia, "Teaching-learningbased optimization: A novel method for constrained mechanical design optimization problems," *Comput. Aided Design*, vol. 43, no. 3, pp. 303–315, 2011.
- [52] E. Mezura Montes and C. A. Coello Coello, "Useful infeasible solutions in engineering optimization with evolutionary algorithms," in *Proc. MICAI Adv. Artif. Intell.*, LNCS 3789. 2005, pp. 652–662.
- [53] Q. He and L. Wang, "An effective co-evolutionary particle swarm optimization for constrained engineering design problems," *Eng. Applicat. Artif. Intell.*, vol. 20, no. 1, pp. 89–99, 2007.
- [54] L. Wang and L.-p. Li, "An effective differential evolution with level comparison for constrained engineering design," *Structural Multidisciplinary Optimiz.*, vol. 41, no. 6, pp. 947–963, 2010.
- [55] C. A. Coello Coello and E. M. Montes, "Constraint-handling in genetic algorithms through the use of dominance-based tournament selection," *Adv. Eng. Inform.*, vol. 16, no. 3, pp. 193–203, 2002.

- [56] C. A. Coello Coello and R. L. Becerra, "Efficient evolutionary optimization through the use of a cultural algorithm," *Eng. Optimiz.*, vol. 36, no. 2, pp. 219–236, 2004.
- [57] Q. He and L. Wang, "A hybrid particle swarm optimization with a feasibility-based rule for constrained optimization," *Appl. Math. Comput.*, vol. 186, no. 2, pp. 1407–1422, 2007.
- [58] B. Akay and D. Karaboga, "Artificial bee colony algorithm for largescale problems and engineering design optimization," *J. Intell. Manuf.*, vol. 23, no. 4, pp. 1001–1014, 2012.
- [59] J.-F. Fu, R. Fenton, and W. Cleghorn, "A mixed integer-discretecontinuous programming method and its application to engineering design optimization," *Eng. Optimiz.*, vol. 17, no. 4, pp. 263–280, 1991.
- [60] J. Lampinen and I. Zelinka, "Mechanical engineering design optimization by differential evolution," in *New Ideas in Optimization*, D. Corne, M. Dorigo, and F. Glover, Eds. London, U.K.: McGraw-Hill, 1999, pp. 127–146.
- [61] H. Loh and P. Papalambros, "Computation implementation and test of a sequential linearization approach for solving mixed-discrete nonlinear design optimization," *J. Mech. Design*, vol. 113, no. 3, pp. 335–345, 1991.
- [62] S.-J. Wu and P.-T. Chow, "Genetic algorithms for nonlinear mixed discrete-integer optimization problems via meta-genetic parameter optimization," *Eng. Optimiz.*, vol. 24, no. 2, pp. 137–159, 1995.
- [63] H.-L. Li and C.-T. Chou, "A global approach for nonlinear mixed discrete programing in design optimization," *Eng. Optimiz.*, vol. 22, no. 2, pp. 109–122, 1994.
- [64] Y. Cao and Q. Wu, "Mechanical design optimization by mixed-variable evolutionary programming," in *Proc. IEEE Conf. Evol. Comput.*, 1997, pp. 443–446.
- [65] G. Thierauf and J. Cai, "Evolution strategies: Parallelization and application in engineering optimization," in *Parallel and Distributed Processing for Computational Mechanics: Systems and Tools*, B. Topping, Ed. Edinburgh, U.K.: Saxe-Coburg, 2000, pp. 329–349.
- [66] H. Schmidt and G. Thierauf, "A combined heuristic optimization technique," Adv. Eng. Softw., vol. 36, no. 1, pp. 11–19, 2005.
- [67] J. Wang and Z. Yin, "A ranking selection-based particle swarm optimizer for engineering design optimization problems," *Structural Multidisciplinary Optimiz.*, vol. 37, no. 2, pp. 131–147, 2008.
- [68] D. Datta and J. Figueira, "A real-integer-discrete-coded differential evolution algorithm: A preliminary study," in *Evol. Comput. Combinatorial Optimiz.*, LNCS 6022. 2010, pp. 35–46.
- [69] J. Chen and Y. Tsao, "Optimal design of machine elements using genetic algorithms." J. Chinese Soc. Mech. Eng., vol. 14, no. 2, pp. 193–199, 1993.
- [70] M. A. Montes de Oca, T. Stützle, K. Van den Enden, and M. Dorigo, "Incremental social learning in particle swarms," *IEEE Trans. Syst.*, *Man, Cybern. B, Cybern.*, vol. 41, no. 2, pp. 368–384, Apr. 2011.
- [71] R. M. Bernardo, Jr. and P. C. Naval, Jr., "Implementation of an ant colony optimization algorithm with constraint handling for continuous and mixed variable domains," in *Proc. 10th Philippine Comput. Sci. Congr.*, 2010, pp. 95–101.
- [72] M. Schlüter and M. Gerdts, "The oracle penalty method," J. Global Optimiz., vol. 47, no. 2, pp. 293–325, 2010.
- [73] M. López-Ibáñez, J. Dubois-Lacoste, T. Stützle, and M. Birattari, "The irace package, iterated race for automatic algorithm configuration," IRIDIA, Univ. Libre de Bruxelles, Brussels, Belgium, Tech. Rep. TR/IRIDIA/2011-004, 2011.
- [74] S. Brooks, "A discussion of random methods for seeking maxima," Oper. Res., vol. 6, no. 2, pp. 244–251, 1958.



**Tianjun Liao** received the bachelor's degree in system engineering from the National University of Defense Technology, Changsha, China, in 2007 and the Ph.D. degree in engineering sciences from the Institut de Recherches Interdisciplinaires et de Développements en Intelligence Artificielle (IRIDIA), Université Libre de Bruxelles, Brussels, Belgium, in 2013.

He is currently a Post-Doctoral Researcher with IRIDIA. His current research interests include heuristic optimization algorithms for continuous and

mixed discrete-continuous optimization problems and automated algorithm configuration.



**Krzysztof Socha** received the master's degree in computer science from the AGH University of Science and Technology, Krakow, Poland, in 2000 and the Ph.D. degree in engineering sciences from the Institut de Recherches Interdisciplinaires et de Développements en Intelligence Artificielle (IRIDIA), Université Libre de Bruxelles, Brussels, Belgium, in 2008.

He was a Consultant with IT security and is currently an IT security officer with the European Commission. His current research interests include

swarm intelligence algorithms for continuous and mixed discrete-continuous optimization problems.



Marco A. Montes de Oca received the B.S. degree in computer systems engineering from the Instituto Politecnico Nacional, Mexico City, Mexico, the M.S. degree in intelligent systems from the Instituto Tecnologico y de Estudios Superiores de Monterrey, Monterrey, Mexico, and the Ph.D. degree in engineering sciences from the Université Libre de Bruxelles, Brussels, Belgium.

Since 2011, he has been a Post-Doctoral Researcher with the Department of Mathematical Sci-

ences, University of Delaware, Newark, DE, USA. His research interests include the theory and practice of swarm intelligence, complex systems, and optimization.

Dr. Montes de Oca is a member of the editorial board of the journal *Swarm Intelligence*.



**Thomas Stützle** (SM'12) received the Diplom (M.S.) degree in business engineering from the Universität Karlsruhe (TH), Karlsruhe, Germany, in 1994 and the Ph.D. degree and the "Habilitation" in computer science, both from the Computer Science Department, Technische Universität Darmstadt, Darmstadt, Germany, in 1998 and 2004, respectively.

He is currently a Research Associate of the Belgian F.R.S.-FNRS with the Institut de Recherches Interdisciplinaires et de Développements en Intelligence

Atificielle (IRIDIA), Université Libre de Bruxelles, Brussels, Belgium. He has authored two books: *Stochastic Local Search: Foundations and Applications* (Morgan Kaufmann) and *Ant Colony Optimization* (MIT Press). He has published extensively in the wider area of metaheuristics (over 160 peerreviewed articles in journals, conference proceedings, or edited books). His current research interests include stochastic local search (SLS) algorithms, large-scale experimental studies, automated design of algorithm, and SLS algorithm engineering.



Marco Dorigo (S'92–M'93–SM'96–F'06) received the Laurea (Master of Technology) degree in industrial technologies engineering in 1986, the Ph.D. degree in electronic engineering from the Politecnico di Milano, Milan, Italy, in 1992, and the title of Agrégé de l'Enseignement Supérieur, from the Universit e Libre de Bruxelles (ULB), Brussels, Belgium, in 1995.

Since 1996, he has been a tenured Researcher of the FNRS, which is the Belgian National Funds for Scientific Research, and the Co-Director of IRIDIA,

which is the Artificial Intelligence Laboratory of the ULB. He is the inventor of the ant colony optimization metaheuristic. His current research interests include swarm intelligence, swarm robotics, and metaheuristics for discrete optimization.

Dr. Dorigo received the Italian Prize for Artificial Intelligence in 1996, the Marie Curie Excellence Award in 2003, the Dr. A. De Leeuw-Damry-Bourlart award in applied sciences in 2005, the Cajastur International Prize for Soft Computing in 2007, and an European Research Council (ERC) Advanced Grant in 2010. He is the Editor-in-Chief of *Swarm Intelligence* and an Associate Editor or member of the Editorial Boards of many journals on computational intelligence and adaptive systems. He is also a Fellow of the European Coordinating Committee for Artificial Intelligence (ECCAI).